







For lasting comfort in every one of your customer's homes

















About Vaillant	.3
Setting the standards since 1874	.4
Why choose a Vaillant product?	.5
Introducing Green iQ	.6
ecoTEC & ecoFIT combi boilers	7
ecoTEC & ecoFIT system boilers	17
ecoTEC & ecoFIT open vent boilers	25
Technical data	29
Terminal clearances	40
Flue lengths	41



Flue solutions	42
Controls	45
System water	54
Domestic hot water cylinders	55
Training	59
Order numbers	60

Please note the information contained in this guide is for the use of competent and qualified heating engineers in the UK. We always recommend attending a training course provided by Vaillant to ensure complete knowledge of the appliance and/or accessories you are installing. The Vaillant Group does not warrant the accuracy or completeness of any of the information provided in this brochure. Should you require any clarification or further information, please speak with your ASM or call our technical helpline. The Vaillant Group does not accept liability or responsibility resulting from the installer's failure to comply with the guides or otherwise. For more detailed information, please refer to the installation manual for each product you are using.



The Vaillant Group

Vaillant is a brand within the Vaillant Group, a family-owned business that was founded by Johann Vaillant in his workshop in Remscheid, Germany in 1874.

In 1894, Johann patented a new closed-system gas-fired bathroom boiler. Johann's technical innovations continued and in 1924, he launched the world's first central heating boiler. Since these revolutionary inventions, the Vaillant brand has become synonymous with innovative heating solutions and continues to drive the evolution of heating technologies to this day.

The Vaillant Group is still family owned, and the family's consideration for safeguarding the environment for future generations runs through everything that Vaillant does. Vaillant is passionate about developing technologies that use the quality and efficiency of German engineering to create heating solutions that reduce carbon emissions and energy use to help to reduce our impact on the planet.

As the premium brand for sustainable and responsible heating and hot water solutions, it is Vaillant's mission to create a better climate, inside each home and the world around it.

There are now over 13,000 employees across 10 sites around the world who share this vision.

Setting the standards since 1874

Manufacturing at its finest

At Vaillant, we think ahead. By choosing our heating appliances, you choose the pioneering excellence of German design and UK manufacturing expertise that create reliable products specially designed for application in all markets.

As well as designing products to be as efficient as possible, we constantly review and update our manufacturing processes and environments.

Our UK factory continues to receive awards year after year in many categories. In addition to the many manufacturing awards we have received, we are especially proud to have been awarded the RoSPA Gold Award for world-class health and safety management systems for three consecutive years. We also have a gold Investors in People Award.

Vaillant has very high standards in manufacturing to ensure we make outstanding products. Our products meet ISO 9001, 18001, 14000 and many are Quiet Mark™ approved, which means that they use innovative and efficient technology that guarantees reduced noise levels.















Why choose a Vaillant product?

Vaillant manufactures one of the largest ranges of boilers in the world and has its own renewables portfolio. From simple boilers for small dwellings to complex hybrid systems for commercial premises, Vaillant has a solution for every building's requirements.

Our core business is our award winning domestic boiler range. Vaillant produces wall-hung boilers with outputs from 12kW to 64kW and has open vent, system and combination models. With a wide range of flue options and a vast catalogue of accessories, including our own range of cylinders, we are confident we have a solution for every installation. We can even offer a unique combination storage boiler that has a 20 litres per minute flow rate.

Vaillant also manufactures boilers for commercial installations. Vaillant's commercial portfolio consists of large output wall-hung and floor-standing condensing boilers with compatible cascade rigs and accessories to cater for simple and large scale projects.

We always recommend our appliances are fitted with a Vaillant control. Vaillant has a wide range of controls, and each uses eBUS, our proprietary technology that ensures each element of a Vaillant system can communicate to ensure it is always working with ultimate efficiency.

All our controls come with load compensation as standard. Every Vaillant heating appliance can be matched with the perfect control to ensure compliance with Boiler Plus legislation.

Vaillant's controls range from simple analogue controls to smart app-controlled models that can be integrated with smart home systems and alert you to faults.

Our new range of senso controls have been designed to be incredibly easy to use and, with a stylish contemporary design, will look beautiful wherever they're sited.

Introducing Green iQ

A smart badge: Green iQ

The Vaillant brand demonstrates the philosophy of the Vaillant Group with the development of our flagship Green iQ range of boilers and heat pumps. We are proud that these products are incredibly efficient, have a low carbon footprint, are more than 85% recyclable and are engineered to be networked for the future.

The products in the Green iQ range combine our complete range of smart technologies and features to provide great performance.

The ecoTEC exclusive with Green iQ range of boilers intelligently manages energy consumption and output. This ensures the components of each boiler only work as hard as necessary to ensure optimum performance. Components will therefore last longer and be more reliable, reducing overall maintenance costs.

The ecoTEC exclusive with Green iQ range consists of two large output combi boilers with a host of features including extra condense technology. The system boiler in the range includes an integrated diverter valve, a first for Vaillant UK.









ecoTEC exclusive with Green iQ

Combi boilers



Overview

The ecoTEC exclusive is our first ever boiler range with the Green iQ technology. Combining our complete range of smart technologies and features, you can be sure you're fitting the very best when you fit an ecoTEC exclusive combi.

As well as providing great performance, the ecoTEC exclusive intelligently manages consumption and output to keep all its components running at peak performance, for longer, providing a low maintenance solution that you can rely on.

The combi range features 35kW and 43kW models, which can deliver much higher than average central heating outputs and hot water flow rates, making the ecoTEC exclusive a must have for larger properties. Additionally, the design of the ecoTEC exclusive combination boilers allows domestic hot water to be pre-heated using what would be wasted flue gas energy (full heat condense). This makes the boiler best in class for efficiency and Boiler Plus compliant out of the box.

All models in the ecoTEC exclusive range have patented high quality stainless steel heat exchangers that provide superior heat transfer and highly efficient performance.







Boiler Plus compliant out of the box

Full heat condense

• Green iQ mode

Outstanding eco-credentials which optimise running cycles, resulting in even lower gas consumption

Highly recyclable
 ecoTEC exclusive is 85% recyclable at the end of its life

• Premium quality components

Includes brass diverter valve, ensuring highest reliability and performance

• Wide modulation range of up to 1:10

Adapts perfectly to all systems in every situation, ensuring lowest fuel bills for your customers

• Extra condense stainless steel heat exchanger

Takes overall combi boiler efficiency to the next level, and almost eliminates plume in DHW mode

• Quiet Mark accreditation

One of the quietest boilers on the market, designed for a peaceful home

• Easy installation and maintenance

Accessible layout allows all components to be replaced from the boiler front. Removable side panels for even more access

• Step by step full text installation wizard

For quicker, 'first time right' set-up and installation

• High power, 43kW output model available

Delivers Vaillant's highest ever flow rate

• All-gas system

As a self-adaptive system, it automatically adjusts to all types of gas including LPG for off-gas areas

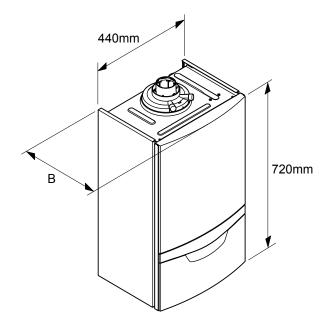
• Compatible with Vaillant's range of intelligent controls

Delivers an easy to use and energy efficient system, saving

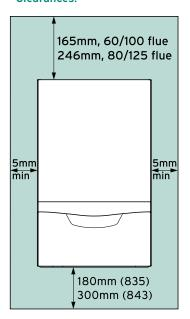
• Self diagnostic combustion intelligence

Includes flame lift detection for more efficient and quieter combustion

Dimensions:



Installation depth	Dimension B
ecoTEC exclusive 835	406mm
ecoTEC exclusive 843	474mm



Note: A 500mm front clearance is recommended to allow easy access during inspection and maintenance

ecoTEC plus

Combi boilers



Overview

The ecoTEC plus range of combination boilers is extremely reliable. All models have the quality of components and manufacturing that Vaillant is known for, providing outstanding performance and build quality.

With continuous modulation and real combustion control by a multi-sensor system, Vaillant's ecoTEC plus boilers achieve high efficiency at the lowest emissions.

The ecoTEC plus is available in a range of power outputs to meet the heating requirements of varying house sizes. Each one is ultraquiet, a feature recognised by the Noise Abatement Society, which has awarded many of the ecoTEC plus range the Quiet Mark for its innovative design, specifically created to ensure a peaceful home for your customers.



- Boiler Plus compliant with Vaillant controls
 Install with VRT 50 room thermostat and timeSWITCH 150 for the easiest way to meet Boiler Plus
- Premium quality components
 Includes brass diverter valve, ensuring highest reliability and performance
- Wide modulation range of up to 1:6

 Adapts perfectly to all systems in every situation, ensuring lowest fuel hills for your customers.
- Patented stainless steel heat exchanger
 Provides superior heat transfer and highly efficient performance
- Easy installation and maintenance
 Accessible layout allows all components to be replaced from the boiler front. Removable side panels for even
- Step by step full text installation wizard For error free, quick and simple set-up and installation
- 38kW output model available

 Delivers a range of flow rates to suit all properties
- **Dedicated models available for LPG**A perfect solution for off-gas areas

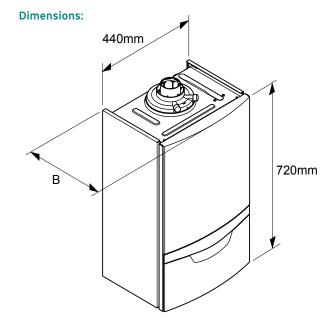
- Compatible with Vaillant's range of intelligent controls

 Delivers an easy to use and energy efficient system, saving money on energy bills
- Electronic gas and air modulation system

 Allows precise self setting gas combustion to improve performance and lower emissions
- Flame lift detection system
 Enables more efficient and quieter combustion
- Push fit flue system with industry leading flue lengths 80/125 flue adaptor and system for even longer lengths and installation flexibility
- Large backlit plain text display
 Delivers clear visibility in poor light conditions and easy reading of current boiler operation
- Features Vaillant's AquaComfort system

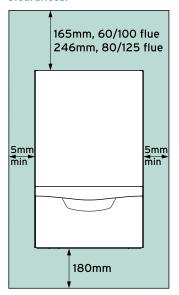
 Provides quick delivery of hot water at a constant temperature, which reduces unnecessary water wastage
- Integrated filling loop Makes installation even quicker
- Built-in two-stage frost protection

 Ensures optimal performance all year round



Installation depth	Dimension B
ecoTEC plus 825 ecoTEC plus 832	338mm
ecoTEC plus 835	372mm
ecoTEC plus 838	406mm


Clearances:



Note: A 500mm front clearance is recommended to allow easy access during inspection and maintenance

ecoTEC plus

Storage combi boilers



Overview

The ecoTEC plus storage combi is a 38kW high efficiency storage combination boiler which has been designed especially for larger homes that have a higher hot water demand, but not enough to warrant the installation of a cylinder.

The ecoTEC plus storage combi features an innovative integrated hot water storage device at the back of the boiler. This special feature means the product is capable of delivering up to 20 litres of hot water per minute.

The ecoTEC plus storage combi has a stainless steel heat exchanger alongside the premium components you expect from a Vaillant appliance.

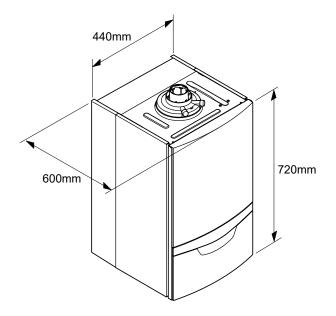


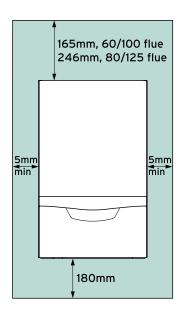
- Boiler Plus compliant with Vaillant controls
 Install with VRT 50 room thermostat and timeSWITCH 150 for the easiest way to meet Boiler Plus
- Premium quality components
 Includes brass diverter valve, ensuring highest reliability and performance
- Wide modulation range of up to 1:6
 Adapts perfectly to all systems in every situation, ensuring lowest fuel bills for your customers
- Patented stainless steel heat exchanger
 Provides superior heat transfer and highly efficient performance
- Easy installation and maintenance
 Accessible layout allows all main boiler components to be replaced from the boiler front
- Step-by-step full text installation wizard
 For error free, quick and simple set-up and installation
- Innovative 38kW solution for large homes
 Integrated hot water storage delivers best in class flow rates to suit a range of properties

- Compatible with Vaillant's range of intelligent controls
 Delivers an easy to use and energy efficient system, saving
 money on energy bills
- Electronic gas and air modulation system
 Allows precise self setting gas combustion to improve performance and lower emissions
- Flame lift detection system
 Enables more efficient and quieter combustion
- Push fit flue system with industry leading flue lengths 80/125 flue adaptor and system for even longer flue lengths and installation flexibility
- Large backlit plain text display
 Delivers clear visibility in poor light conditions and easy reading of current boiler operation
- Integrated filling loop

 Makes installation even guicker
- Built-in two-stage frost protection
 Ensures optimal performance all year round

Dimensions:





Note: A 500mm front clearance is recommended to allow easy access during inspection and maintenance

ecoTEC pro

Combi boilers



Overview

The ecoTEC pro range of combination boilers combines the built-in quality, reliability, and performance you'd expect from Vaillant, with a simple design and approach.

The range features 24, 28, and 30kW models, making this boiler perfect for homes with smaller heating and hot water requirements.

With a small footprint and compact dimensions, the ecoTEC pro combination boilers offer versatile siting options. They're also really easy to install and service, with a push-fit flue system and removable side panels to make life that much easier.

The ecoTEC pro range includes an LPG boiler, so it's perfect for off-gas areas. It's also compatible with our aroTHERM heat pumps, offering even more choice for off-grid properties.



- Boiler Plus compliant with Vaillant controls
 Install with VRT 50 room thermostat and timeSWITCH 150 for the easiest way to meet Boiler Plus
- Quality components
 Quality and reliabilty you would expect from Vaillan
- Wide modulation range of up to 1:5
 Adapts perfectly to most systems in domestic applications, resulting in lower fuel bills for your systematic.
- Patented stainless steel heat exchanger
 Provides superior heat transfer and highly
 efficient performance
- Easy installation and maintenance
 Accessible layout allows all components to be replaced from the boiler front. Removable side panels for even more access
- Step by step installation wizard

 For error free, quick and simple set-up and installation
- 30kW output model available

 Delivers a range of flow rates to suit all properties
- **Dedicated model available for LPG**A great solution for off-gas areas

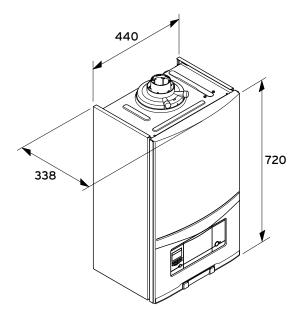
- Compatible with Vaillant's range of intelligent controls

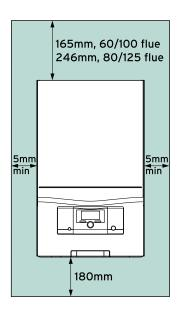
 Delivers an easy to use and energy efficient system,

 saving managery bills
- Electronic gas and air modulation system
 Allows precise self setting gas combustion to improve performance and lower emissions
- Push fit flue system with industry leading flue lengths 80/125 flue adaptor and sytem for even greater flue lengths
- Plain text display
 High quality text for clear visibility and understanding or current boiler exerction
- Features Vaillant's AquaComfort system
 Provides quick delivery of hot water at a constant temperature, preventing unnecessary water wastage
- ErP A rated boiler range
 Delivers highest efficiency and lowest running costs
- Built-in two-stage frost protection

 Ensures optimal performance all year round

Dimensions:





Note: A 500mm front clearance is recommended to allow easy access during inspection and maintenance

ecoFIT pure

Combi boilers



Overview

Ultra-quiet operation, a small footprint and total flexibility of siting (with top and rear flue options) mean that the ecoFIT pure range fits in with your customers' needs. It's the perfect solution for fitting inside a standard kitchen cupboard unit.

The automatic purging assistant and high specification, automotive grade, aluminium heat exchanger makes for a lightweight installation.

With high quality, highly efficient components, complete availability of spare parts and an accessible layout, the ecoFIT pure is easy to maintain and service.



• Compact, cupboard fit solution

A smaller footprint and cupboard fit dimensions offers flexibility of siting

Four-sided cooling and water agitation of the heat exchanger

Reduces the stress on the heat exchanger for longer life reliability and reduced maintenance costs

- Boiler Plus compliant with Vaillant controls
 Install with VRT 50 room thermostat and timeSWITCH 150
- Premium quality components

 For great reliability and performance
- Wide modulation range of up to 1:5
 Adapts perfectly to most systems in domestic applications, resulting in lower fuel bills for your customers.
- High-specification aluminium heat exchanger
 Designed for longer life, easier maintenance, and smaller energy bills
- Easy installation and maintenance
 Accessible layout allows all components to be replaced from the boiler front. Removable side panels for even more access

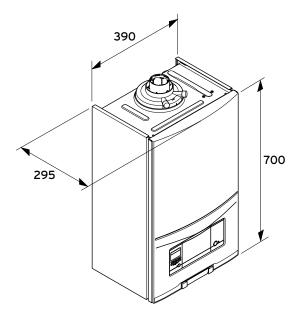
- 35kW output model available

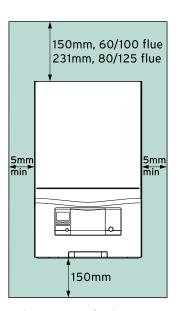
 Delivers a range of flow rates to suit all properties.
- Compatible with Vaillant's range of intelligent controls

 Delivers an easy to use and energy efficient system, saving money on energy bills
- Pneumatic gas and air modulation system
 For precise self setting gas combustion to improve performance and lower emissions.
- Top and rear flue options
 Flue options and cupboard fit dimensions offer flexibility
- Push fit flue system with industry leading flue lengths 80/125 vertical flue lengths of up to 25m for greater installation flexibility
- Bright clear LED display
 Delivers clear visibility in poor light conditions and easy reading of current boiler operation
- ErP A rated boiler range
 Delivers highest efficiency and lowest running costs
- Integrated filling loop

 Makes installation even quicker

Dimensions:





Note: A 500mm front clearance is recommended to allow easy access during inspection and maintenance

ecoTEC exclusive with Green iQ

System boilers



Overview

The ecoTEC exclusive is our first ever boiler with Green iQ technology. Combining our complete range of smart technologies and features, you can be sure you're fitting the very best when you fit new the new 27kW ecoTEC exclusive with Green iQ system boiler.

As well as providing great performance, the ecoTEC exclusive intelligently manages consumption and output to keep all its components running at peak performance, for longer, providing a low maintenance solution that you can rely on.

The ecoTEC exclusive system boiler includes an integrated diverter valve for the first time in UK Vaillant history.





• Green iQ Mode

Outstanding eco-credentials which optimise running cycles, resulting in even lower gas consumption

- Highly recyclable
 - ecoTEC exclusive is 85% recyclable at the end of its lite
- Premium quality components

Ensures highest reliability and performance

• Wide modulation range of up to 1:10

Adapts perfectly to all systems in every situation, resulting in lower fuel bills for your customers

• Patented stainless steel heat exchanger

Provides superior heat transfer and highly efficient performance

• Easy installation and maintenance

Accessible layout allows all components to be replaced from the boiler front. Removable side panels for even more access

• Step-by-step full text installation wizard

For error free, guick and simple set-up and installation

• All-gas system

Always reaches optimal combustion with lowest emissions As a self-adaptive system, it automatically adjusts to all types of gas

• Compatible with Vaillant's range of intelligent controls

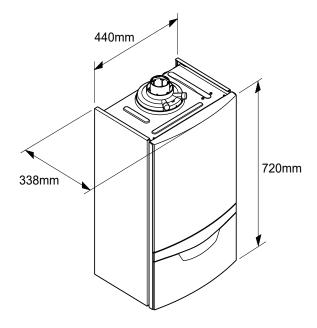
Delivers an easy to use and energy efficient system, saving money on energy bills

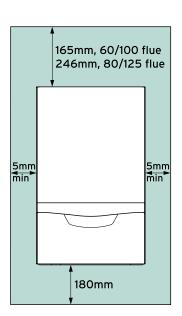
• Integrated three-way valve

Four-pipe system with load compensation in DHW and CH modes. No more complex wiring systems, junction boxes or external zone valves

• Push fit flue system with industry leading flue lengths 80/125 vertical flue lengths for even greater flue lengths

Dimensions:





Note: A 500mm front clearance is recommended to allow easy access during inspection and maintenance

ecoTEC plus

System boilers



Overview

The ecoTEC plus range of boilers is extremely reliable. All models have the quality of components and manufacturing that Vaillant is known for, providing outstanding performance and build quality.

With continuous modulation and real combustion control by a multi-sensor system, Vaillant's ecoTEC plus boilers achieve high efficiency at the lowest emissions.

The ecoTEC plus system boiler is available in a range of power outputs to meet the heating requirements of varying house sizes. With outputs of 12, 15, 18, 24, 30 and 37kWs, there's a perfect size for the requirements of most domestic buildings.

Whichever output you choose, you can be assured it is ultra-quiet, a feature recognised by the Noise Abatement Society, which has awarded the ecoTEC plus range the Quiet Mark for its innovative design, specifically created to ensure a peaceful home for your customers.

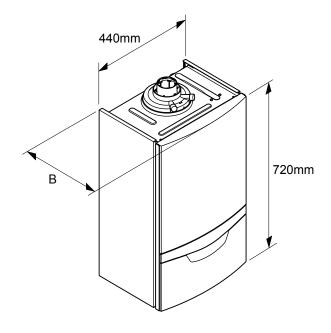


- Boiler Plus compliant with Vaillant controls
 Install with VRT 50 room thermostat and timeSWITCH 150 for the easiest way to meet Boiler Plus
- Premium quality components
 For highest reliability and performance
- Wide modulation range of up to 1:6
 Adapts perfectly to all systems in every situation resulting in lower fuel bills for your customers
- Patented stainless steel heat exchanger
 Provides superior heat transfer and highly efficient performance
- Easy installation and maintenance
 Accessible layout allows all components to be replaced from the boiler front. Removable side panels for even more access
- Step by step full text installation wizard
 For error free, quick and simple set-up and installation
- **Dedicated models available for LPG**A great solution for off-gas areas

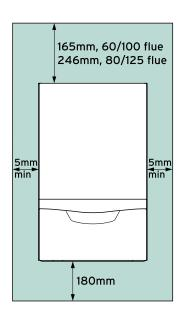
- Electronic gas and air modulation system
 Allows precise self setting gas combustion to improve performance and lower emissions.
- Flame lift detection system

 Enables more efficient and quieter combustion
- Push fit flue system with industry leading flue lengths 80/125 vertical flue lengths of up to 41m for greater installation flexibility
- Large backlit plain text display
 Delivers clear visibility in poor light conditions and easy reading of current boiler operation
- Compatible with heat pump hybrid system
 Can be fitted with an aroTHERM heat pump to create a hybrid system
- Precise German engineering and design
 Quality manufacturing from award winning factory in Derbyshire
- Recognisable Vaillant fault codes
 Making it easy to diagnose faults

Dimensions:



Installation depth	Dimension B
ecoTEC plus 612 ecoTEC plus 615 ecoTEC plus 618 ecoTEC plus 624	338mm
ecoTEC plus 630	372mm
ecoTEC plus 637	406mm



Note: A 500mm front clearance is recommended to allow easy access during inspection and maintenance

ecoTEC plus

Large output system boilers



Overview

The ecoTEC plus 48 and 64kW boilers are compact in size and extremely lightweight. The front and side panels can be removed, allowing for much easier access in tight and restrictive spaces.

The internal ducted rain collector prevents rain ingress from the flue system depositing in the boiler casing, and the new gunmetal air separation device prevents unwanted vented emissions within the case, both of which help to protect the electronics inside the boiler. ecoTEC plus 48 and 64kW can be converted to LPG to cater for projects that are unable to use a natural gas supply. These boilers can be cascaded for projects that require outputs above 70kW.



• Compact dimensions
For easy siting in tight spaces

• ErP A+ rated

When installed with a class VI control

• Low NOx burner system

Levels as low as 29mg/kWh to minimise environmental impact

• Premium quality components

Ensures highest reliability and performance

• Wide modulation range of up to 1:5

Adapts perfectly to all systems in every situation, resulting in lower fuel bills for your customers

• Patented stainless steel heat exchanger

Provides superior heat transfer and highly efficient performance

• Easy installation and maintenance

Accessible layout allows all components to be replacec from the boiler front. Removable side panels for even more access

• Step by step full text installation wizard

For error free, quick and simple set-up and installation

• Compatible with LPG

A great solution for off-gas areas

• Electronic gas and air modulation system

Allows for precise self setting gas combustion to improve performance and lower emissions

• A range of push fit flue systems available

80/125 vertical, horizontal and facade flue accessories for greater installation flexibility

• Large backlit plain text display

Delivers clear visibility in poor light conditions and easy reading of current boiler operation

• Built-in two-stage frost protection

Ensures optimal performance all year round

• Compatible with heat pump hybrid system

Can be fitted with an aroTHERM heat pump to create a hybrid system

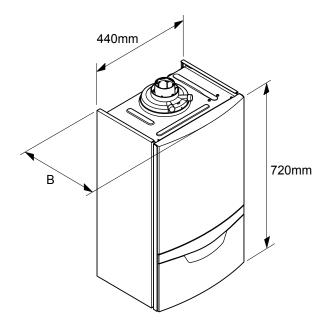
• Recognisable Vaillant fault codes

For easy diagnosis

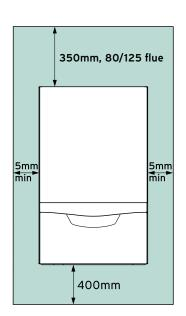
• Ability to cascade

For flexible siting and increased outputs of up to 256kW Cascaded larger output boilers can operate up to 3bar

Dimensions:



Installation depth	Dimension B
ecoTEC plus 48	405mm
ecoTEC plus 64	473mm



Note: A 500mm front clearance is recommended to allow easy access during inspection and maintenance

ecoFIT pure

System boilers



Overview

ecoFIT pure system boilers offer great features and a wide range of outputs, with 12, 15, 18, 25 and 30kW outputs. They're all ultraquiet in operation, have a small footprint and flexible siting options (including a choice of top or rear flues).

The automatic purging assistance and high specification, aluminium heat exchanger make for a lightweight installation.

With high quality, highly efficient components, complete availability of spare parts and an accessible layout, the ecoFIT pure easy to maintain and service.



- **Premium quality components**Ensuring highest reliability and performance
- Boiler Plus compliant with Vaillant controls
 Install with VRT 50 room thermostat and timeSWITCH 150 for the easiest way to meet Boiler Plus
- Wide modulation range of up to 1:5
 Adapts perfectly to all systems in every situation resulting in lower fuel bills for your customers
- Patented high-specification aluminium heat exchanger
 Designed for longer life, easier maintenance and
 smaller energy bills
- Easy installation and maintenance
 Accessible layout allows all components to be replaced from the boiler front. Removable side panels for even more access.
- Pneumatic gas and air modulation system
 Allows precise self setting gas combustion to improve performance and lower emissions
- Top and rear flue options
 A smaller footprint and cupboard fit dimensions offer flexibility of siting

- Push fit flue system with industry leading flue lengths 80/125 vertical flue lengths of up to 25m for greater installation flexibility
- Bright clear LED display

Delivers clear visibility in poor light conditions and easy reading of current boiler operation

• ErP A rated boiler

Delivers highest efficiency and lowest running costs

Built-in two-stage frost protectio

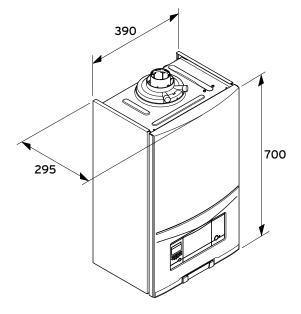
Ensures optimal performance all year round

• Patented four-sided cooling and water agitation of the heat exchanger

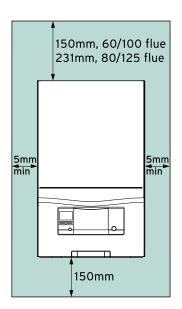
Reduces stress on the heat exchanger for longer life reliability and reduced maintenance costs

- Precise German engineering and design
 Quality manufacturing from award winning factory in Derbyshire
- Recognisable Vaillant fault codes
 For easy fault diagnosis

Dimensions:



Clearances:



Note: A 600mm front clearance is recommended to allow easy access during inspection and maintenance

ecoTEC plus

Open vent boilers



Overview

The ecoTEC plus range of open vent boilers is extremely reliable. All models have the quality of components and manufacturing that Vaillant is known for, providing outstanding performance and build quality.

With continuous modulation and real combustion control by a multi-sensor system, Vaillant's ecoTEC plus boilers achieve high efficiency at the lowest emissions. These boilers have an aluminium heat exchanger with wide waterways: an ideal choice for older properties.

They're available with outputs of 12, 15, 18, 24, 30 and 35kW, so there's an ecoTEC plus open vent boiler that can meet the heating requirements of varying house sizes.

Each one is ultra-quiet, a feature recognised by the Noise Abatement Society, which has awarded the ecoTEC plus range the Quiet Mark for its innovative design, specifically created to ensure a peaceful home for your customers.

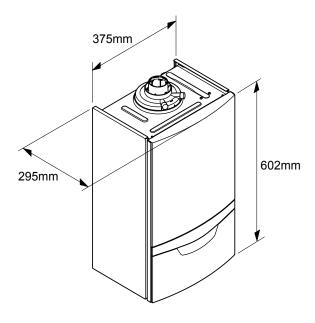
- Wide modulation range of up to 1:5

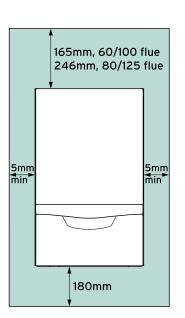
 Adapts perfectly to all systems in every situation, resulting in lower fuel bills for your customers
- Boiler Plus compliant with Vaillant controls
 Install with VRT 15, timeSWITCH 160 and VR 66
 wiring centre for the easiest way to meet Boiler Plus
- High-specification aluminium heat exchanger
 Designed for longer life, easier maintenance and
 smaller energy bills
- Easy installation and maintenance
 Accessible layout allows all components to be replaced from the boiler front. Removable side panels for even more access.
- Compact, cupboard fit solution
 Smaller boiler footprint offers flexibility of siting, including a cupboard fit
- **Dedicated model available for LPG**Great solution for off-gas areas

- Electronic gas and air modulation system

 Allows for precise self setting gas combustion to
- Top and rear flue options
 Flue options and cupboard fit dimensions offer flexibility
 of siting
- Push fit flue system with industry leading flue lengths 80/125 vertical flue lengths of up to 25m for greater installation flexibility
- Bright clear LED display
 Delivers clear visibility in poor light conditions and easy reading of current boiler operation
- ErP A rated boiler
 Delivers highest efficiency and lowest running cost:
- Compatible with heat pump hybrid system
 Can be fitted with an aroTHERM heat pump to create hybrid system

Dimensions:





Note: A 600mm front clearance is recommended to allow easy access during inspection and maintenance

ecoFIT pure

Open vent boilers



Overview

The ecoFIT pure range of open vent boilers has a wide range of outputs to choose from, with 12, 15, 18, 25, 30 and 35kW models available. With ultra-quiet operation, a small footprint and flexible siting options (including a choice of top or rear flues), the ecoFIT pure range has a model to fit your customers' needs.

The automatic purging assistance and high specification, aluminium heat exchanger make for a lightweight installation.

High quality and high efficiency, together with the complete availability of spare parts and the easy accessibility of the unit layout means the ecoFIT pure is easy to maintain too.

- Premium quality components
 For great reliability and performance
- Wide modulation range of up to 1:5

 Adapts perfectly to all systems in every situation ensuring lowest fuel bills for your customers
- Boiler Plus compliant with Vaillant controls

 Install with VRT 50 room thermostat and timeSWITCH 150 for the easiest way to meet Boiler Plus
- High-specification aluminium heat exchanger
 Designed for longer life, easier maintenance, and lower energy bills
- Easy installation and maintenance
 Accessible layout allows all components to be replaced from the boiler front. Removable side panels for even more access
- Compact, cupboard fit solution
 Flexible siting options due to small footprint and cupboard fit dimensions
- Pneumatic gas and air modulation system
 Allows precise self setting gas combustion to improve performance and lower emissions

Top and rear flue options

Flexible flue options to suit various properties

- Push fit flue system with industry leading flue lengths 80/125 vertical flue lengths of up to 25m for greater installation flexibility
- Bright clear LED display

Delivers clear visibility in poor light conditions and easy reading of current boiler operation

• ErP A rated boiler

Delivers highest efficiency and lowest running costs

- Built-in two-stage frost protection

 Ensures ontimal performance all year rough
 - Ensures optimal performance all year round
- Patented four-sided cooling and water agitation of the heat exchanger

Reduces stress on the heat exchanger to increase longevity and reliability while reducing maintenance costs

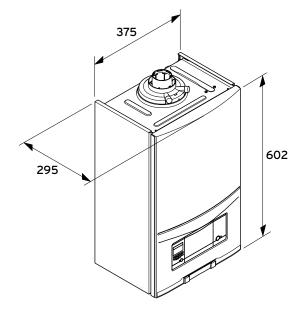
 $\bullet\,$ Precise German engineering and design

Quality manufacturing from Vaillant's award winning factory in Derbyshire

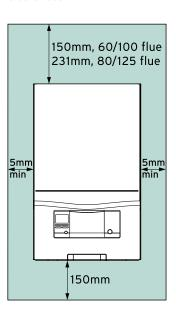
• Recognisable Vaillant fault codes

For easy fault diagnosis

Dimensions:



Clearances:



Note: A 600mm front clearance is recommended to allow easy access during inspection and maintenance

Technical data

Technical data	Unit of measure	ecoTEC exclusive 835	ecoTEC exclusive 843	
General				
Boiler type		Cor	mbi	
Signature model output	kW	35	43	
Article number		0010017064	0010017065	
Gas Council number		47-044-66	47-044-67	
Boiler dimensions (HxWxD)	mm	720 x 440 x 406	720 x 440 x 474	
Performance				
SEDBUK SAP Seasonal Efficiency (2009)	%	89.7	89.6	
NOx (En 15502-2-1)	mg/kWh	35	36	
ErP efficiency (heating / DHW)	A+++ - D / A+ - F		/ A	
ErP efficiency	%		4	
ErP decibel rating (sound power)	dB(A)	43	51	
Heating	UD(A)	40	ا ر	
Nominal heat output range at 50/30°C (condensing mode)	kW	3.9 - 26.4	4.8 - 36.0	
Nominal heat output range at 80/60°C (non condensing mode)	kW	3.4 - 24.6	4.3 - 33.4	
Maximum flow temperature	°C	8	5	
Flow temperature range	°C	30 -	80	
Flow temperature factory setting	°C	7	5	
Approximate condensate volume at 50/30°C	Litres/hr	2.48	3.37	
Modulation (max/min)	1 : X	1:10.4	1:10.1	
Domestic hot water				
Maximum heat output for water generation	kW	35.3	43.4	
_owest water pressure to operate boiler	Bar	0.3	35	
Lowest water flow for operation	l/min	1.5		
Lowest water pressure for maximum flow rate	Bar	0	.8	
Domestic hot water flow rate (at Δt = 35K)	l/min	14.5	17.8	
Domestic hot water flow rate (at $\Delta t = 45K$)*	l/min	11.2	13.8	
Hot water output temperature range	°C	35 -	65	
Mechanical				
Expansion vessel size	Litres	11	0	
Gas inlet connection (pipe size)	mm	15	20	
Heating flow and return connections (pipe size)	mm	2	2	
Hot and cold water connections (pipe size)	mm	1		
Heat exchanger material	Stainless/Aluminium	Stainle		
Boiler lift weight (dry boiler)	kg	47.5	55.0	
Maximum horizontal flue length 60/100	m	5	.5	
Rear flue options	Yes/No	No		
Permissible flue classifications		C13, C33, C53		
Minimum clearances				
Side left and right	mm			
Гор	mm	16	55	
Top (if using rear flue)	mm		-	
Below	mm	180	300	
Front	mm	50	00	

^{*}Achieved via fitment of a flow restrictor

Technical data	Unit of measure	ecoTEC plus 825	ecoTEC plus 832	ecoTEC plus 832 LPG	ecoTEC plus 835	ecoTEC plus 838
General						
Boiler type				Combi		
Signature model output	kW	25	32	32	35	38
Article number		0010021823	0010021824	0010021825	0010021822	0010021826
Gas Council number		47-044-83	47-044-84	47-044-85	47-044-82	47-044-86
Boiler dimensions (HxWxD)	mm	7	'20 x 440 x 33	8	720 x 440 x 372	720 x 440 x 406
Performance	1	-				
SEDBUK SAP Seasonal Efficiency (2009)	%		89.5		89	9.4
NOx (En 15502-2-1)	mg/kWh	32	35	55	29	34
ErP efficiency (heating / DHW)	A+++ - D / A+ - F			A / A		
ErP efficiency	%			94		
ErP decibel rating (sound power)	dB(A)		47		46	45
Heating						
Nominal heat output range at 50/30°C (condensing mode)	kW	4.1 - 20.8	5.7 - 26.4	6.5 - 25.5	6.4 - 32.8	7.1 - 30.9
Nominal heat output range at 80/60°C (non condensing mode)	kW	3.8 - 19.3	5.2 - 24.4	6.0 - 24.4	5.8 - 30.4	6.5 - 28.6
Maximum flow temperature	°C			85		
Flow temperature range	°C	30 - 80				
Flow temperature factory setting	°C	75				
Approximate condensate volume at 50/30°C	Litres/hr	2.0	2.5		3.1	2.9
Modulation (max/min)	1 : X	1:6.7	1:6.1	1:5.3	1:6.0	1:6.0
Domestic hot water						
Maximum heat output for water generation	kW	25.4 31.8			35.0	38.7
Lowest water pressure to operate boiler	Bar	0.35				
Lowest water flow for operation	l/min	2				
Lowest water pressure for maximum flow rate	Bar	0.8				
Domestic hot water flow rate (at $\Delta t = 35K$)	l/min	10.5	13	3.0	14.3	15.9
Domestic hot water flow rate (at $\Delta t = 42K$)*	l/min	8.8	10	0.9	11.9	13.2
Hot water output temperature range	°C			35 - 65	I.	<u> </u>
Mechanical	1					
Expansion vessel size	Litres			10		
Gas inlet connection (pipe size)	mm			15		
Heating flow and return connections (pipe size)	mm	22				
Hot and cold water connections (pipe size)	mm	15				
Heat exchanger material	Stainless/ Aluminium	Stainless steel				
Boiler lift weight (dry boiler)	kg	36	3	37	41	44
Maximum horizontal flue length 60/100	m	12			5.5	
Rear flue options	Yes/No			No		
Permissible flue classifications				C13, C33, C43, C	53	
Minimum clearances						
Side left and right	mm			5		
Тор	mm			165		
Top (if using rear flue)	mm			=		
Below	mm			180		
Front	mm			500		

Technical data	Unit of measure	ecoTEC plus 938
General		
Boiler type		Storage combi
Signature model output	kW	38
Article number		0010021827
Gas Council number		47-044-87
Boiler dimensions (HxWxD)	mm	720 x 440 x 624
Performance		
SEDBUK SAP Seasonal Efficiency (2009)	%	89.4
NOx (En 15502-2-1)	mg/kWh	34
ErP efficiency (heating / DHW)	A+++ - D / A+ - F	A / A
ErP efficiency	%	94
ErP decibel rating (sound power)	dB(A)	45
Heating		
Nominal heat output range at 50/30°C (condensing mode)	kW	7.1 - 30.9
Nominal heat output range at 80/60°C (non condensing mode)	kW	6.5 - 28.6
Maximum flow temperature	°C	85
Flow temperature range	°C	30 - 80
Flow temperature factory setting	°C	75
Approximate condensate volume at 50/30°C	Litres/hr	2.9
Modulation (max/min)	1 : X	1:6.0
Domestic hot water		
Maximum heat output for water generation	kW	38.7
Lowest water pressure to operate boiler	Bar	0.35
Lowest water flow for operation	l/min	2
Lowest water pressure for maximum flow rate	Bar	0.8
Domestic hot water flow rate (at $\Delta t = 35K$)	I/min	15.9
Domestic hot water flow rate (at $\Delta t = 42K$)*	l/min	13.2
Hot water output temperature range	°C.	35 - 65
Mechanical Mechanical	<u> </u>	
Expansion vessel size	Litres	10
Gas inlet connection (pipe size)	mm	15
Heating flow and return connections (pipe size)	mm	22
Hot and cold water connections (pipe size)	mm	15
Heat exchanger material	Stainless/Aluminium	Stainless steel
Boiler lift weight (dry boiler)	kg	43+17
Maximum horizontal flue length 60/100	m	5.5
Rear flue options	Yes/No	No
Permissible flue classifications	103/140	C13, C33, C43, C53
Minimum clearances		613, 633, 643, 633
Side left and right	mm	5
Top	mm	165
Top (if using rear flue)		100
Below	mm	180
22:3::	mm	
Front	mm	500

^{*}Achieved via fitment of a flow restrictor

General Boiler type Signature model output kW Article number Gas Council number Boiler dimensions (HxWxD) mm Performance SEDBUK SAP Seasonal Efficiency (2009) %6 NOx (En 15502-2-1) mg/kW ErP efficiency (heating / DHW) A+++- F ErP efficiency (beating / Sound power) dB(A) Heating Nominal heat output range at 50/30°C (condensing mode) Nominal heat output range at 80/60°C (non condensing mode) Maximum flow temperature °C Flow temperature range °C Flow temperature range °C Flow temperature factory setting Approximate condensate volume at 50/30°C Modulation (max/min) 1: X Domestic hot water Maximum heat output for water generation Lowest water pressure to operate boiler Lowest water flow for operation Lowest water flow rate (at Δt = 35K) Domestic hot water flow rate (at Δt = 35K) Domestic hot water flow rate (at Δt = 35K) Domestic hot water flow rate (at Δt = 42K)* Hot water output temperature range °C Mechanical Expansion vessel size Cas inlet connection (pipe size) Heating flow and return connections (pipe size) Heating flow and return connections (pipe size) Mechanical Fire Awards (pi	24 0010021 47-044 h 0 /	1836 I-88 89.5 27	2 0010021837 47-044-89 720 x 4 A 94 5.9 - 25.9 5.2 - 24	LPG mbi 8 0010021838 47-044-90 40 x 338 89.7 28 / A 7.9 - 25.3 7.2 - 24.0 35 - 80	30 0010016538 47-044-52 89.3 30 93 6.9 - 25.7 8.0 - 24.7		
Boiler type Signature model output kW Article number Gas Council number mm Boiler dimensions (HxWxD) mm Performance SEDBUK SAP Seasonal Efficiency (2009) % Nox (En 15502-2-1) mg/kW ErP efficiency (heating / DHW) A++++ - EA+- FEP efficiency ErP efficiency (heating / DHW) A++++ - EA+- FEP efficiency ErP decibel rating (sound power) dB(A) Heating Nominal heat output range at 50/30°C kW Nominal heat output range at 80/60°C kW Maximum flow temperature °C Flow temperature range °C Flow temperature range °C Flow temperature range °C Modulation (max/min) 1 : X Domestic hot water Maximum heat output for water kW Modulation (max/min) 1 : X Domestic hot water pressure to operate boiler Lowest water pressure Bar Lowest water flow for operation I/min Lowest water pressure Bar Domestic hot water flow rate I/	0010021 47-044 h b) /	1836 1-88 89.5 27	2 0010021837 47-044-89 720 x 4 A 94 5.9 - 25.9 5.2 - 24	8 0010021838 47-044-90 40 x 338 89.7 28 / A 49 7.9 - 25.3 7.2 - 24.0	0010016538 47-044-52 89.3 30 93		
Signature model output kW Article number Gas Council number Boiler dimensions (HxWxD) mm Performance SEDBUK SAP Seasonal Efficiency (2009) % NOx (En 15502-2-1) mg/kW ErP efficiency (heating / DHW) A++++ - E ErP efficiency (heating / DHW) A++++ - E ErP efficiency (heating / DHW) % ErP decibel rating (sound power) dB(A) Heating Nominal heat output range at 50/30°C (condensing mode) Nominal heat output range at 80/60°C (non condensing mode) kW Maximum flow temperature °C Flow temperature range °C Flow temperature range °C Flow temperature range °C Modulation (max/min) 1: X Domestic hot water Maximum heat output for water generation kW Lowest water pressure to operate boiler Bar Lowest water flow for operation l/min Lowest water pressure for maximum flow rate (at Δ = 35K) l/min Domestic hot water flow rate (at Δ = 42K)* l/min Hot water output temperature	0010021 47-044 h b) /	1836 1-88 89.5 27	2 0010021837 47-044-89 720 x 4 A 94 5.9 - 25.9 5.2 - 24	8 0010021838 47-044-90 40 x 338 89.7 28 / A 49 7.9 - 25.3 7.2 - 24.0	0010016538 47-044-52 89.3 30 93		
Article number Gas Council number Boiler dimensions (HxWxD) mm Performance SEDBUK SAP Seasonal Efficiency (2009) % NOx (En 15502-2-1) mg/kW ErP efficiency (heating / DHW) A+++ - E ErP efficiency % ErP decibel rating (sound power) dB(A) Heating Nominal heat output range at 50/30°C (condensing mode) Nominal heat output range at 80/60°C (non condensing mode) Maximum flow temperature °C Flow temperature range °C Flow temperature factory setting Approximate condensate volume at 50/30°C Modulation (max/min) 1: X Domestic hot water Maximum heat output for water generation Lowest water pressure to operate boiler Lowest water pressure for maximum flow rate Domestic hot water flow rate (at Δt = 35K) Domestic hot water flow rate (at Δt = 42K)* Hot water output temperature range Expansion vessel size Gas inlet connection (pipe size) mm Mminum flow size (pipe size) mm Maximum flow and return connections (pipe size)	0010021 47-044 h b) /	1836 1-88 89.5 27	0010021837 47-044-89 720 x 4 A 94 5.9 - 25.9 5.2 - 24	0010021838 47-044-90 40 x 338 89.7 28 / A 49 7.9 - 25.3 7.2 - 24.0	0010016538 47-044-52 89.3 30 93		
Gas Council number Boiler dimensions (HxWxD) mm Performance SEDBUK SAP Seasonal Efficiency (2009) % NOx (En 15502-2-1) mg/kW ErP efficiency (heating / DHW) A+++- E ErP efficiency (heating / DHW) A+++- F ErP efficiency (sound power) dB(A) Heating W Nominal heat output range at 50/30°C (condensing mode) kW Nominal heat output range at 80/60°C (non condensing mode) kW Maximum flow temperature °C Flow temperature range °C Flow temperature range °C Flow temperature range °C Approximate condensate volume at 50/30°C Litres/b Modulation (max/min) 1 : X Domestic hot water kW Lowest water pressure to operate boiler Bar Lowest water pressure for maximum flow rate Bar Lowest water pressure for maximum flow rate I/min Lomestic hot water flow rate (at Δt = 35K) I/min Domestic hot water flow rate (at Δt = 42K)* I/min Hot water output temperature range °C Mechanical <	5.9 - 24 5.2 - 23	89.5 27	47-044-89 720 x 4 A 94 5.9 - 25.9 5.2 - 24	47-044-90 40 x 338 89.7 28 / A 49 7.9 - 25.3 7.2 - 24.0	89.3 30 93 6.9 - 25.7		
Boiler dimensions (HxWxD) mm Performance SEDBUK SAP Seasonal Efficiency (2009) % NOx (En 15502-2-1) mg/kW ErP efficiency (heating / DHW) A+++ - E ErP efficiency % ErP decibel rating (sound power) dB(A) Heating W Nominal heat output range at 50/30°C (condensing mode) kW Nominal heat output range at 80/60°C (non condensing mode) kW Maximum flow temperature °C Flow temperature range °C Flow temperature range °C Flow temperature range °C Approximate condensate volume at 50/30°C Litres/b Modulation (max/min) 1 : X Domestic hot water kW Maximum heat output for water generation kW Lowest water pressure to operate boiler Bar Lowest water flow for operation l/min Lowest water pressure for maximum flow rate l/min Domestic hot water flow rate (at Δ = 35K) l/min Domestic hot water flow rate (at Δ = 42K)* l/min Hot water output temperature range °C <td>5.9 - 24 5.2 - 23</td> <td>89.5 27</td> <td>720 x 4 A 94 5.9 - 25.9 5.2 - 24</td> <td>40 x 338 89.7 28 / A 49 7.9 - 25.3 7.2 - 24.0</td> <td>89.3 30 93 6.9 - 25.7</td>	5.9 - 24 5.2 - 23	89.5 27	720 x 4 A 94 5.9 - 25.9 5.2 - 24	40 x 338 89.7 28 / A 49 7.9 - 25.3 7.2 - 24.0	89.3 30 93 6.9 - 25.7		
Performance SEDBUK SAP Seasonal Efficiency (2009) % NOx (En 15502-2-1) mg/kW ErP efficiency (heating / DHW) A+++ - E ErP efficiency % ErP decibel rating (sound power) dB(A) Heating W Nominal heat output range at 50/30°C (condensing mode) kW Nominal heat output range at 80/60°C (non condensing mode) kW Maximum flow temperature °C Flow temperature range °C Flow temperature range °C Flow temperature factory setting °C Approximate condensate volume at 50/30°C Litres/h Modulation (max/min) 1: X Domestic hot water kW Maximum heat output for water generation kW Lowest water pressure to operate boiler Bar Lowest water flow for operation l/min Lowest water pressure for maximum flow rate l/min Lowest water flow vater flow rate (at Δt = 35K) l/min Domestic hot water flow rate (at Δt = 42K)* l/min Hot water output temperature range °C Mechanical Expansion vessel size	5.9 - 24 5.2 - 23	4.8	5.9 - 25.9 5.2 - 24	89.7 28 / A 49 7.9 - 25.3 7.2 - 24.0	93 6.9 - 25.7		
SEDBUK SAP Seasonal Efficiency (2009) % NOx (En 15502-2-1) mg/kW ErP efficiency (heating / DHW) A+++- End A+- For A+-	5.9 - 24 5.2 - 23	4.8	5.9 - 25.9 5.2 - 24	28 / A 49 7.9 - 25.3 7.2 - 24.0	93 6.9 - 25.7		
NOx (En 15502-2-1) mg/kW ErP efficiency (heating / DHW) A+++- E ErP efficiency % ErP decibel rating (sound power) dB(A) Heating Nominal heat output range at 50/30°C (condensing mode) kW Nominal heat output range at 80/60°C (non condensing mode) kW Maximum flow temperature °C Flow temperature range °C Flow temperature factory setting °C Approximate condensate volume at 50/30°C Litres/h Modulation (max/min) 1: X Domestic hot water kW Lowest water pressure to operate boiler Bar Lowest water pressure to operate boiler Bar Lowest water flow for operation I/min Lowest water pressure for maximum flow rate Bar Domestic hot water flow rate I/min (at Δt = 35K) I/min Domestic hot water flow rate I/min (at Δt = 42K)* I/min Hot water output temperature range °C Mechanical Expansion vessel size Litres Gas inlet connection (pipe size) mm Heating flow and retur	5.9 - 24 5.2 - 23	4.8	5.9 - 25.9 5.2 - 24	28 / A 49 7.9 - 25.3 7.2 - 24.0	93 6.9 - 25.7		
ErP efficiency (heating / DHW) ErP efficiency ErP decibel rating (sound power) Heating Nominal heat output range at 50/30°C (condensing mode) Nominal heat output range at 80/60°C (non condensing mode) Maximum flow temperature Flow temperature range °C Flow temperature factory setting Approximate condensate volume at 50/30°C Modulation (max/min) Domestic hot water Maximum heat output for water generation Lowest water pressure to operate boiler Lowest water pressure to operate boiler Lowest water flow for operation Lowest water pressure for maximum flow rate (at \(\Delta = 35K \)) Domestic hot water flow rate (at \(\Delta t = 42K \)* Hot water output temperature range C Mechanical Expansion vessel size Cas inlet connection (pipe size) mm Meating flow and return connections (pipe size)	5.9 - 24 5.2 - 23	4.8	94 5.9 - 25.9 5.2 - 24	7.9 - 25.3 7.2 - 24.0	93 6.9 - 25.7		
ErP efficiency (heating / DHW) ErP decibel rating (sound power)	5.9 - 24 5.2 - 23		94 5.9 - 25.9 5.2 - 24	7.9 - 25.3 7.2 - 24.0	6.9 - 25.7		
ErP decibel rating (sound power) dB(A) Heating kW Nominal heat output range at 50/30°C (condensing mode) kW Nominal heat output range at 80/60°C (non condensing mode) kW Maximum flow temperature °C Flow temperature range °C Flow temperature factory setting °C Approximate condensate volume at 50/30°C Litres/h Modulation (max/min) 1 : X Domestic hot water kW Maximum heat output for water generation kW Lowest water pressure to operate boiler Bar Lowest water flow for operation I/min Lowest water pressure for maximum flow rate Bar Domestic hot water flow rate I/min (at Δt = 35K) I/min Domestic hot water flow rate I/min (at Δt = 42K)* I/min Hot water output temperature range °C Mechanical Expansion vessel size Litres Gas inlet connection (pipe size) mm Heating flow and return connections (pipe size) mm	5.9 - 24 5.2 - 23		5.9 - 25.9 5.2 - 24 8	7.9 - 25.3 7.2 - 24.0	6.9 - 25.7		
Heating Nominal heat output range at 50/30°C (condensing mode) kW Nominal heat output range at 80/60°C (non condensing mode) kW Maximum flow temperature °C Flow temperature range °C Flow temperature factory setting °C Approximate condensate volume at 50/30°C Litres/h Modulation (max/min) 1 : X Domestic hot water kW Lowest water pressure to operate boiler Bar Lowest water pressure to operate boiler Bar Lowest water flow for operation I/min Lowest water pressure for maximum flow rate Bar Domestic hot water flow rate (at Δt = 35K) I/min Domestic hot water flow rate (at Δt = 42K)* I/min Hot water output temperature range °C Mechanical Expansion vessel size Litres Gas inlet connection (pipe size) mm Heating flow and return connections (pipe size) mm	5.9 - 24 5.2 - 23		5.9 - 25.9 5.2 - 24 8	7.9 - 25.3 7.2 - 24.0			
Nominal heat output range at 50/30°C (condensing mode) kW Nominal heat output range at 80/60°C (non condensing mode) kW Maximum flow temperature °C Flow temperature range °C Flow temperature factory setting °C Approximate condensate volume at 50/30°C Litres/h Modulation (max/min) 1 : X Domestic hot water kW Maximum heat output for water generation kW Lowest water pressure to operate boiler Bar Lowest water flow for operation I/min Lowest water pressure for maximum flow rate Bar Domestic hot water flow rate (at Δt = 35K) I/min Domestic hot water flow rate (at Δt = 42K)* I/min Hot water output temperature range °C Mechanical Expansion vessel size Litres Gas inlet connection (pipe size) mm Heating flow and return connections (pipe size) mm	5.2 - 23		5.2 - 24	7.2 - 24.0 85			
(condensing mode) kW Nominal heat output range at 80/60°C (non condensing mode) kW Maximum flow temperature °C Flow temperature range °C Flow temperature factory setting °C Approximate condensate volume at 50/30°C Litres/h Modulation (max/min) 1 : X Domestic hot water kW Maximum heat output for water generation Bar Lowest water pressure to operate boiler Bar Lowest water flow for operation I/min Lowest water pressure for maximum flow rate Bar Domestic hot water flow rate (at Δt = 35K) I/min Domestic hot water flow rate (at Δt = 42K)* I/min Hot water output temperature range °C Mechanical Expansion vessel size Litres Gas inlet connection (pipe size) mm Heating flow and return connections (pipe size) mm	5.2 - 23		5.2 - 24	7.2 - 24.0 85			
(non condensing mode) KW Maximum flow temperature °C Flow temperature range °C Flow temperature factory setting °C Approximate condensate volume at 50/30 °C Litres/h Modulation (max/min) 1 : X Domestic hot water kW Maximum heat output for water generation Bar Lowest water pressure to operate boiler Bar Lowest water flow for operation I/min Lowest water pressure for maximum flow rate I/min Domestic hot water flow rate (at Δt = 35K) I/min Domestic hot water flow rate (at Δt = 42K)* I/min Hot water output temperature range °C Mechanical Expansion vessel size Litres Gas inlet connection (pipe size) mm Heating flow and return connections (pipe size) mm	nr	3.0	30	35	8.0 - 24.7		
Flow temperature range Flow temperature factory setting Approximate condensate volume at 50/30°C Modulation (max/min) Domestic hot water Maximum heat output for water generation Lowest water pressure to operate boiler Lowest water flow for operation Lowest water pressure for maximum flow rate Domestic hot water flow rate (at \Delta t = 35K) Domestic hot water flow rate (at \Delta t = 42K)* Hot water output temperature range Expansion vessel size Gas inlet connection (pipe size) mm Metating flow and return connections (pipe size) mm *C C C C C C C C C C C C C			30				
Flow temperature factory setting Approximate condensate volume at 50/30 °C Modulation (max/min) Domestic hot water Maximum heat output for water generation Lowest water pressure to operate boiler Lowest water pressure for operation Lowest water pressure for maximum flow rate Domestic hot water flow rate (at $\Delta t = 35 \text{K}$) Domestic hot water flow rate (at $\Delta t = 42 \text{K}$)* Hot water output temperature range Expansion vessel size Gas inlet connection (pipe size) mm Meating flow and return connections (pipe size) mm				- 80			
factory setting C Approximate condensate volume at 50/30°C Litres/h Modulation (max/min) 1 : X Domestic hot water kW Maximum heat output for water generation kW Lowest water pressure to operate boiler Bar Lowest water flow for operation I/min Lowest water pressure for maximum flow rate Bar Domestic hot water flow rate (at Δt = 35K) I/min Domestic hot water flow rate (at Δt = 42K)* I/min Hot water output temperature range °C Mechanical Expansion vessel size Litres Gas inlet connection (pipe size) mm Heating flow and return connections (pipe size) mm			-				
volume at 50/30°C Elitres/r Modulation (max/min) 1: X Domestic hot water kW Maximum heat output for water generation kW Lowest water pressure to operate boiler Bar Lowest water flow for operation I/min Lowest water pressure for maximum flow rate Bar Domestic hot water flow rate (at Δt = 35K) I/min Domestic hot water flow rate (at Δt = 42K)* I/min Hot water output temperature range °C Mechanical Expansion vessel size Litres Gas inlet connection (pipe size) mm Heating flow and return connections (pipe size) mm			75				
Domestic hot water Maximum heat output for water generation kW Lowest water pressure to operate boiler Bar Lowest water flow for operation I/min Lowest water pressure for maximum flow rate Bar Domestic hot water flow rate (at Δt = 35K) I/min Domestic hot water flow rate (at Δt = 42K)* I/min Hot water output temperature range °C Mechanical Expansion vessel size Litres Gas inlet connection (pipe size) mm Heating flow and return connections (pipe size) mm	1:4.3	1.9			2.5		
Domestic hot water Maximum heat output for water generation kW Lowest water pressure to operate boiler Bar Lowest water flow for operation I/min Lowest water pressure for maximum flow rate Bar Domestic hot water flow rate (at Δt = 35K) I/min Domestic hot water flow rate (at Δt = 42K)* I/min Hot water output temperature range °C Mechanical Expansion vessel size Litres Gas inlet connection (pipe size) mm Heating flow and return connections (pipe size) mm		3	1:5	1:3.6	1:3.8		
generation Lowest water pressure to operate boiler Lowest water flow for operation Lowest water pressure for maximum flow rate Domestic hot water flow rate (at Δt = 35K) Domestic hot water flow rate (at Δt = 42K)* Hot water output temperature range C Mechanical Expansion vessel size Gas inlet connection (pipe size) Heating flow and return connections (pipe size)		I					
Lowest water flow for operation I/min Lowest water pressure for maximum flow rate Domestic hot water flow rate (at $\Delta t = 35K$) Domestic hot water flow rate (at $\Delta t = 42K$)* Hot water output temperature range $^{\circ}$ C Mechanical Expansion vessel size Litres Gas inlet connection (pipe size) mm Heating flow and return connections (pipe size) mm	23.5	5	27.5	27.5	30.0		
		0.3					
for maximum flow rate Domestic hot water flow rate (at $\Delta t = 35 \text{K}$) Domestic hot water flow rate (at $\Delta t = 42 \text{K}$)* Hot water output temperature range Expansion vessel size Gas inlet connection (pipe size) Heating flow and return connections (pipe size) Dimini I/min I/min C Litres Mechanical Expansion vessel size Litres mm		2					
$(at \ \Delta t = 35K) \\ Domestic hot water flow rate \\ (at \ \Delta t = 42K)* \\ Hot water output temperature range \\ \hline \textbf{Mechanical} \\ Expansion vessel size \\ Gas inlet connection (pipe size) \\ Heating flow and return connections (pipe size) \\ mm$		0.8					
(at Δt = 42K)* I/IIIIII Hot water output temperature range °C Mechanical Expansion vessel size Litres Gas inlet connection (pipe size) mm Heating flow and return connections (pipe size) mm	9.6		11.1	11.1	12.3		
Mechanical Expansion vessel size Litres Gas inlet connection (pipe size) mm Heating flow and return connections (pipe size) mm	8.0		9	3	10.2		
Expansion vessel size Litres Gas inlet connection (pipe size) mm Heating flow and return connections (pipe size) mm		35 - 65					
Gas inlet connection (pipe size) mm Heating flow and return connections (pipe size) mm							
Heating flow and return connections (pipe size) mm				8			
(pipe size)				15			
Hot and cold water connections		22					
Hot and cold water connections (pipe size) mm		15					
Heat exchanger material Stainles Aluminium		Stainless steel					
Boiler lift weight (dry boiler) kg			38		39		
Maximum horizontal flue length 60/100 m				12			
Rear flue options Yes/No		No					
Permissible flue classifications)		C13, C33	, C43, C53			
Minimum clearances							
Side left and right mm		5					
Top mm			1	65			
Top (if using rear flue) mm			-				
Below mm Front mm				180			

^{*}Achieved via fitment of a flow restrictor

Technical data	Unit of measure	ecoFIT pure 825	ecoFIT pure 830	ecoFIT pure 835
General				
Boiler type			Combi	
Signature model output	kW	25	30	35
Article number		0010020389	0010020390	0010020391
Gas Council number		47-044-68	47-044-74	47-044-70
Boiler dimensions (HxWxD)	mm		700 x 390 x 295	
Performance				
SEDBUK SAP Seasonal Efficiency (2009)	%	89.3		
NOx (En 15502-2-1)	mg/kWh	39	39	39
NOX (EII 13302-2-1)	A+++ - D / A+	39	39	39
ErP efficiency (heating / DHW)	- F		A / A	
ErP efficiency	%		94	
ErP decibel rating (sound power)	dB(A)	49	51	52
Heating				
Nominal heat output range at 50/30°C (condensing mode)	kW	5.3 - 19.1	6.3 - 26.5	7.5 - 26.7
Nominal heat output range at 80/60°C (non condensing mode)	kW	5.0 - 18.3	6.1 - 25.4	7.2 - 25.6
Maximum flow temperature	°C		80	
Flow temperature range	°C	10-80		
Flow temperature factory setting	°C	75		
Approximate condensate volume at 50/30°C	Litres/hr	1.84	2.55	2.57
Modulation (max/min)	1 : X	1:5.1	1:4.9	1:5
Domestic hot water				
Maximum heat output for water generation	kW	25.2	30	35
Lowest water pressure to operate boiler	Bar		0.3	
Lowest water flow for operation	l/min	2		
Lowest water pressure for maximum flow rate	Bar	2		
Domestic hot water flow rate (at $\Delta t = 35K$)	I/min	10.4	12.2	14.1
Domestic hot water flow rate (at Δt = 42K)*	l/min	8.0	10.4	12.0
Hot water output temperature range	°C	35 - 60		
Mechanical				
Expansion vessel size	Litres		8	
Gas inlet connection (pipe size)	mm		15	
Heating flow and return connections	111111	15		
(pipe size)	mm	22		
Hot and cold water connections (pipe size)	mm	15		
Heat exchanger material	Stainless/ Aluminium	Aluminium		
Boiler lift weight (dry boiler)	kg	32	3	3
Maximum horizontal flue length 60/100	m	Ü.	10	-
Rear flue options	Yes/No		Yes	
Permissible flue classifications	103/110		C13, C33, C43, C53	
Minimum clearances			3.5, 555, 675, 655	
Side left and right	mm		5	
	mm		150	
Тор	mm		150 20	
			150 20 150	

^{*}Achieved via fitment of a flow restrictor

Technical data	Unit of measure	ecoTEC exclusive 627
General		
Boiler type		System
Signature model output	kW	27
Article number		0010017063
Gas Council number		41-694-02
Boiler dimensions (HxWxD)	mm	720 x 440 x 338
Performance		
SEDBUK SAP Seasonal Efficiency (2009)	%	89.6
NOx (En 15502-2-1)	mg/kWh	30
ErP efficiency (heating)	A+++ - D	А
ErP efficiency	%	94
ErP decibel rating (sound power)	dB(A)	46
Heating		
Nominal heat output range at 50/30°C (condensing mode)	kW	3.4 - 26.7
Nominal heat output range at 80/60°C (non condensing mode)	kW	3.0 - 24.7
Maximum flow temperature	°C	85
Flow temperature range	°C	30 - 80
Flow temperature factory setting	°C	75
Approximate condensate volume at 50/30°C	Litres/hr	2.52
Modulation (max/min)	1 : X	1:8.9
Mechanical		
Expansion vessel size	Litres	10
Gas inlet connection (pipe size)	mm	15
Heating flow and return connections (pipe size)	mm	22
Heat exchanger material	Stainless/Aluminium	Stainless steel
Boiler lift weight (dry boiler)	kg	37.5
Maximum horizontal flue length 60/100	m	5.5
Rear flue options	Yes/No	No
Permissible flue classifications		C13, C33, C53
Minimum clearances	-	
Side left and right	mm	5
Тор	mm	165
Top (if using rear flue)	mm	-
Below	mm	180
Front	mm	500

Technical data	Unit of meas- ure	ecoTEC plus 612	ecoTEC plus 615	ecoTEC plus 618	ecoTEC plus 618 LPG	ecoTEC plus 624	ecoTEC plus 630	ecoTEC plus 630 LPG	ecoTEC plus 637
General	u. 0								
Boiler type		System							
Signature model output	kW	12	15	18 24		30		37	
Article number Gas Council number		0010021828	0010021829	0010021830	0010021831	0010021832	0010021833	0010021834	0010021835 41-694-27
Boiler dimensions (HxWxD)	mm	720 x 440 x 338				720 × 440 × 272 720 × 44		720 x 440 x 406	
Performance									
SEDBUK SAP Sea- sonal Efficiency (2009)	%	89.3	89.2	89.6			89.5		
NOx (En 15502-2-1)	mg/ kWh	23	23	29	39	35	29	64	36
ErP efficiency (heating)	A+++ - D	A							
ErP efficiency	%	94							
ErP decibel rating (sound power)	dB(A)	43		47			46		50
Heating									
Nominal heat output range at 50/30°C (condensing mode)	kW	3.3 - 13.2	3.3 - 16.7	4.1 - 20.0	5.4 - 19.4	5.7 - 26.4	6.4 - 32.8	9.4 - 31.9	7.1 - 40.5
Nominal heat output range at 80/60°C (non condensing mode)	kW	3.0 - 12.2	3.0 - 15.2	3.8 - 18.2	5.0 - 18.2	5.2 - 24.4	5.8 - 30.4	8.5 - 30.4	6.4 - 37.6
Maximum flow temperature	°C	85							
Flow temperature range	°C	30 - 80							
Flow temperature factory setting	°C	75							
Approximate condensate volume at 50/30°C	Litres/ hr	1.2	1.6	1.	9	2.5	3.1		3.8
Modulation (max/ min)	1 : X	1:4.1	1:5.1	1:4.9	1:3.7	1:4.7	1:5.2		1:5.9
Mechanical									
Expansion vessel size	litres	10							
Gas inlet connection (pipe size)	mm	15							
Heating flow and return connections (pipe size)	mm	22							
Heat exchanger material		Stainless steel							
Boiler lift weight (dry boiler)	kg	36 37					38		43
Maximum horizontal flue length 60/100	m	22	2.0	12.0			5.5		
Rear flue options Permissible flue	Yes/No	No							
classifications		C13, C33, C43, C53							
Minimum clearances									
Side left and right	mm	5							
Top Top (if using rear	mm		165						
flue) Below	mm	180							
Front	mm	500							

Technical data	Unit of measure	ecoTEC plus 48	ecoTEC plus 64
General			
Boiler type		Syste	
Signature model output	kW	48	64
Article number		0010021520	0010021521
Gas Council number		41-694-28	41-694-29
Boiler dimensions (HxWxD)	mm	720 x 440 x 405	720 x 440 x 473
Performance			
NOx (En 15502-2-1)	mg/kWh	30.8	29.1
ErP efficiency* (heating)	A+++ - D	A	-
ErP efficiency	%	94	1
ErP decibel rating (sound power)	dB(A)	56.	5
Heating			
Nominal heat output range at 50/30°C	kW	8.7 - 48.0	12.2 - 63.5
(condensing mode)			
Nominal heat output range at 80/60°C non condensing mode)	kW	7.8 - 44.1	11.0 - 58.7
Conversion to LPG G31 at 37mb at 50/30°C	kW	0.6.46.6	12.0 (21
(Conversion kit by installer on site necessary)	KVV	8.6 - 46.6	12.0 - 62.1
Conversion to LPG G31 at 37mb at 80/60°C	kW	7.8 - 44.0	11.0 - 58.4
(Conversion kit by installer on site necessary)		7.8 - 44.0	11.0 - 36.4
Maximum flow temperature	°C	80)
low temperature range	°C	30 -	80
Tlow temperature factory setting	°C	75	
Approximate condensate volume at 50/30°C	Litres/hr	5.0	6.9
Modulation (max/min)	1 : X	1:5.5 (18%)	1:5.2 (19%)
owest water pressure to operate boiler	bar	0.8	
Nominal flow rate (at DT = 20K)	l/hr	1900	2500
Mechanical			
Expansion vessel size	Litres	Available as a	
Gas inlet connection (pipe size)	BSP female	1"	
Heating flow and return connections (pipe size)		11/	
Heat exchanger material Boiler lift weight (dry boiler - includes pump)	Stainless/Aluminium	Stainles 38	s steel 48
Maximum horizontal flue length 80/125	kg m		15
Maximum vertical flue length 80/125	m	21	18
Rear flue options	Yes/No	Z I	
Permissible flue classifications	103/110	C13, C33, C43, C53, C93,	
Minimum clearances		2.2, 222, 2 13, 233, 273,	, <u></u>
Side left and right	mm		
op	mm	35	
Top (if using rear flue)	mm	-	
Below	mm	40	0
ront	mm	50	0

^{*}When installed with a VRC 700

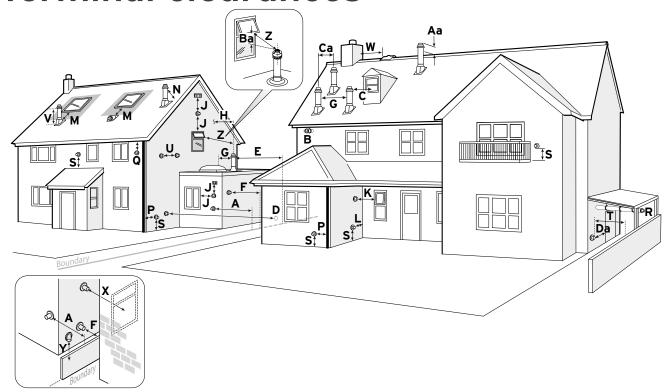
Technical data	Unit of measure	ecoFIT pure 612	ecoFIT pure 615	ecoFIT pure 618	ecoFIT pure 625	ecoFIT pure 630	
General							
Boiler type				System			
Signature model output	kW	12	15	18	25	30	
Article number		0010020395	0010020396	0010020397	0010020398	0010020399	
Gas Council number		41-694-03	41-694-04	41-694-05	41-694-06	41-694-07	
Boiler dimensions (HxWxD)	mm	700 x 390 x 295					
Performance							
SEDBUK SAP Seasonal Efficiency (2009)	%	89	9.8	8	9.7	89.9	
NOx (En 15502-2-1)	mg/kWh	32	33	3	39	40	
ErP efficiency (heating)	A+++ - D			А			
ErP efficiency	%			94			
ErP decibel rating (sound power)	dB(A)	45	48	49	51	54	
Heating							
Nominal heat output range at 50/30°C (condensing mode)	kW	4.7 - 12.8	4.7 - 15.9	5.2 - 19.1	6.4 - 26.5	7.5 - 31.8	
Nominal heat output range at 80/60°C							
(non condensing mode)	kW	4.5 - 12.3	4.5 - 15.2	5.0 - 18.3	6.1 - 25.4	7.2 - 30.5	
Maximum flow temperature	°C			80	1	1	
Flow temperature range	°C			10 - 80			
Flow temperature factory setting	°C			75			
Approximate condensate	Litres/hr	1.23	1.53	1.84	2.55	3.06	
volume at 50/30°C	Littes/iii	1.23	1.55	1.04	2.55	3.06	
Modulation (max/min)	1 : X	1:3.3	1:4	1:5	1:4.9	1:4.9	
Mechanical							
Expansion vessel size	Litres	8					
Gas inlet connection (pipe size)	mm			15			
Heating flow and return connections (pipe size)	mm			22			
Heat exchanger material	Stainless/ Aluminium			Aluminium			
Boiler lift weight (dry boiler)	kg		31		3:	2	
Maximum horizontal flue length 60/100	m			10			
Rear flue options	Yes/No	Yes					
Permissible flue classifications			C1:	3, C33, C43, C5	3		
Minimum clearances							
Side left and right	mm	5					
Тор	mm	150					
Top (if using rear flue)	mm			20			
Below	mm			150			
Front	mm			500			

Technical data	Unit of measure	ecoTEC plus 412	ecoTEC plus 415	ecoTEC plus 418	ecoTEC plus 424	ecoTEC plus 424 LPG	ecoTEC plus 430	ecoTEC plus 435	
General									
Boiler type					Open vent				
Signature model output	kW	12	15	18		14	30	35	
Article number		0010021220	0010021221	0010021222	0010021223	0020231355	0010021224	0010015674	
Gas Council number		41-694-13	41-694-14	41-694-15	41-694-16	41-694-18	41-694-17	41-044-76	
Boiler dimensions					02 275 22	0			
(HxWxD)	mm				02 x 375 x 32	0			
Performance									
SEDBUK SAP Seasonal Efficiency (2009)	%	89	9.8	89	9.7		89.7		
NOx (En 15502-2-1)	mg/kWh	32	33	39	39	35	40	29	
ErP efficiency	A+++ - D				А				
(heating)									
ErP efficiency	%		r	9	4	T	T	93	
ErP decibel rating (sound power)	dB(A)	45	48	51	52	49	55	53	
Heating		ı	ı				ı		
Nominal heat output									
range at 50/30°C	kW	4.7 - 12.8	4.7 - 15.9	5.2 - 19.1	6.3 - 25.7	8.0 - 25.7	7.5 - 31.8	7.5 - 37.1	
(condensing mode)	I IVVV	4.7 12.0	7.7 13.3	3.2 15.1	0.5 25.7	0.0 25.1	7.5 51.0	7.5 57.1	
Nominal heat output									
range at 80/60°C	kW	4.5 - 12.3	4.5 - 15.2	5.0 - 18.3	6.1 - 24.6	7.6 - 24.3	7.2 - 30.5	7.1 - 35.1	
(non condensing mode)	NVV	4.5 - 12.5	4.5 - 15.2	3.0 - 10.5	0.1 - 24.0	1.0 - 24.5	1.2 - 30.3	1.1 - 55.1	
Maximum flow			<u> </u>						
temperature	°C				80				
Flow temperature range	°C				10 - 80				
Flow temperature	0								
factory setting	°C				75				
Approximate condensate					_				
volume at 50/30°C	Litres/hr	1.23	1.53	1.84	2.	47	3.06	3.57	
Modulation (max/min)	1 : X	1:2.8	1:3.5	1:3.8	1:4.2	1:3.4	1:4.4	1:5.2	
Mechanical		l.	I		I	l .	l.		
Gas inlet connection					15				
(pipe size)	mm				15				
Heating flow and return	mm				22				
connections (pipe size)	111111								
Heat exchanger material					Aluminium				
Boiler lift weight	kg		23.0			23	3.8		
(dry boiler)	9						T		
Maximum horizontal flue	m		1	0		0.7*	1	0	
length 60/100	Voc/No					No	V	20	
Rear flue options Permissible flue	Yes/No		Y	es		No	l Ye	es	
classifications		C13,	C33, C43, C53	(LPG option ca	an only be fitte	d with top horiz	zontal flue supp	olied)	
Minimum clearances									
Side left and right	mm	5							
Тор	mm		150						
Top (if using rear flue)	mm		75						
Below	mm				150				
Front	mm				500				
	500								

^{*}Cannot be extended with any other standard Vaillant flue component. O.7m flue is supplied with this boiler.

Technical data	Unit of measure	ecoFIT pure 412	ecoFIT pure 415	ecoFIT pure 418	ecoFIT pure 425	ecoFIT pure 430	ecoFIT pure 435	
	Heasure	pure 412	pule 415	pure 410	pure 423	pure 430	pure 455	
General								
Boiler type		-		1	vent	Ι	_	
Signature model output	kW	12	15	18	25	30	35	
Article number		0010020400	0010020401	0010020402	0010020403	0010020404		
Gas Council number		41-694-08	41-694-09	41-694-10	41-694-11	41-694-12	41-694-19	
Boiler dimensions (HxWxD)	mm			602 x 3	75 x 295			
Minimum clearances	1							
Side left and right	mm				5			
Тор	mm		150					
Top (if using rear flue)	mm			2	0			
Below	mm			15	50			
Front	mm			50	00			
Performance								
SEDBUK SAP Seasonal Efficiency (2009)	%	89	9.8	89	9.7	89.8		
NOx (En 15502-2-1)	mg/kWh	32	33	39	39	40	32	
ErP efficiency (heating)	A+++ - D	A						
ErP efficiency	%	94						
ErP decibel rating (sound power)	dB(A)	45	48	51	52	5	55	
Heating	, ,							
Nominal heat output range at 50/30°C (condensing mode)	kW	4.7 - 12.8	4.7 - 15.9	5.2 - 19.1	6.4 - 26.5	7.4 - 31.8	7.0 - 35.8	
Nominal heat output range at 80/60°C (non condensing mode)	kW	4.5 - 12.3	4.5 - 15.2	5.0 - 18.3	6.1 - 25.4	7.1 - 30.5	7.2 - 34.8	
Maximum flow temperature	°C			L	I			
Flow temperature range	°C				80			
Flow temperature factory setting	°C				·5			
·	C							
Approximate condensate volume at 50/30°C	Litres/hr	1.23	1.53	1.84	2.55	3.06	3.65	
Modulation (max/min)	1 : X	1:3.3	1:4	1:5		1:4.9		
Mechanical								
Gas inlet connection (pipe size)	mm			1	5			
Heating flow and return connections (pipe size)	mm			2	2			
Heat exchanger material	Stainless/ Aluminium			Alum	inium			
Boiler lift weight (dry boiler)	kg			22			23	
Maximum horizontal flue length 60/100	m				0			
Rear flue options	Yes/No			V	es			
Permissible flue classifications	162/110				C43, C53			
Minimum clearances				C13, C33,	C+3, C33			
Side left and right	mm	5						
Тор	mm mm	150						
Top (if using rear flue)	mm				0			
Below	mm				50			
Front	mm			50	00			

Terminal clearances



Α	300	300mm adjacent to a boundary.
В	25 ⁽¹⁾	The dimension below eaves, balconies and car ports cam be reduced to 25mm, as long as the flue terminal is extended to clear any overhang. External flue joints must be sealed with a suitable silicon sealant.
С	1500	1500mm between a vertical flue terminal and a window or dormer window on a roof.
D	1200	1200mm between terminals facing each other.
E	300	Vertical flue clearance, 300mm adjacent to a boundary line.
F ⁽²⁾	600	600mm distance to a boundary line, unless it will cause a nuisance. BS 5440:Part 1 recommends that care is taken when siting terminal in relation to boundary lines.
G	300	300mm minimum clearance from a skylight to a vertical flue or to another adjacent vertical flue.
Н	500 1500	Vertical flue clearance, 500mm to non- combustible building material, and 1500mm clearance to combustible building material.
J	300	300mm above, below and either side of an opening door, air vent or opening window.
К	600	600mm diagonally to an opening door, air vent or opening window.
L (2)	200	200mm to an internal or external corner.*
М	2000	2000mm below a Velux window, 600mm above or to either side of the Velux window.
N	400	400mm from a pitched roof or 500mm in regions with heavy snowfall.
Р	25	25mm from vertical drain pipes and soil pipes.
Q ⁽¹⁾	200	200mm below eaves and 75mm below gutters, pipe and drains. (see also ' R ')

^{*} This distance can be reduced to 25mm by using a plume kit or diverter and being angled at 450 to avoid staining.

Note: Terminal must NOT terminate under roof or car port. Car port must have at least two open sides.

(1) There should be no ventilation/opening in the eaves within 300mm distance of the terminal.

R	25	The dimension below eaves, balconies and car ports can be reduced to 25mm, as long as the flue terminal is extended to clear any overhang. External flue joints must be sealed with suitable silicon sealant.
S	300	300mm above adjacent ground or balcony.
T ⁽²⁾	600	600mm distance to a surface facing a terminal, unless it will cause a nuisance. BS 5440: Part 1 recommends that care is taken when siting terminals in relation to surfaces facing a terminal.
U	300	300mm clearance alongside another terminal.
V	300	300mm above roof level.
W	300	300mm min to vertical structure on roof, roof vent
Х	2000	2000mm min. to opening in adjacent building
Υ	600	600mm min. at an angle to a boundary which is not less than 300mm to the terminal
Z	600	600mm min. measured to the nearest corner of the OPEN window
Aa	300	No more than 300mm above ridge
Ва	300	Not less than 300mm below the opening window
Ca	600	600mm between vertical flues
Da	1200	From an opening (e.g. door window etc.) in eaves, balconies, car ports and overhangs

- (2) These dimensions comply with the building regulations, but they may need to be increased to avoid wall staining and nuisance from pluming depending on site conditions.

 All measurements are the minimum clearances required.
- Terminals must be positioned so to avoid combustion products entering the building.
- Support the flue at approximately one metre intervals and at a change of direction, use suitable brackets and fixings.
- Installations in car ports are not recommended.
- The flue cannot be lower than 1 metre from the top of a lightwell due to the build up of combustion products.
- Dimensions from a flue terminal to a fanned air inlet to be determined by the ventilation equipment
- The terminal clearances are only applicable where the appliance has been installed, commisioned and maintained inline with the manufacturer's instructions

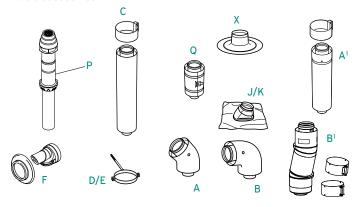
Flue lengths

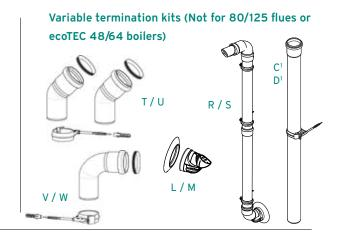
Technical data	Horizor	ntal flues	Vertical flues		
Diameter	60/100 DN	80/125 DN	60/100 DN	80/125 DN	
Combi boilers					
ecoTEC exclusive 835 and 843	5.5m	32m	8m	34m	
ecoTEC plus 825	12m	39m	16m	41m	
ecoTEC plus 832, 835, 838 and 938	5.5m	32m	8m	34m	
ecoTEC pro 24, 28 and 30	12m	39m	16m	41m	
ecoFIT pure 825, 830 and 835	10m	25m	10m	25m	
System boilers					
ecoTEC exclusive 627	5.5m	32m	8m	34m	
ecoTEC plus 612 and 615	22m	25m	26m	27m	
ecoTEC plus 618	12m	39m	16m	41m	
ecoTEC plus 624, 630 and 637	5.5m	32m	8m	34m	
ecoTEC plus 48	-	18m	-	21m	
ecoTEC plus 64	-	15m	-	18m	
ecoFIT pure 612, 615, 618, 625 and 630	10m	25m	10m	25m	
Open vent boilers					
ecoTEC plus 412, 415, 418, 425, 430 and 435	10m	25m	10m	25m	
ecoFIT pure 412, 415, 418, 425, 430 and 435	10m	25m	10m	25m	

Please note: there will be reductions in the maximum length of flues if elbows etc are required in the design. See the individual flue guides for further information.

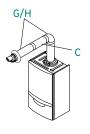
Flue solutions

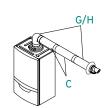
Flue accessories

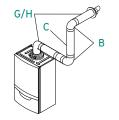


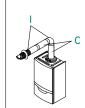


Horizontal flue configuration examples



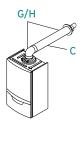


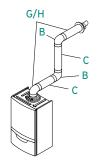


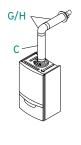


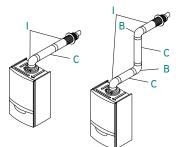


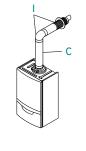


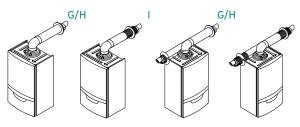




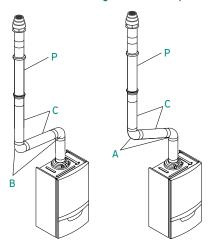


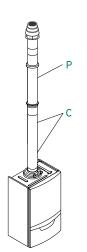






Vertical flue configuration examples





Rear flue configuration (ecoFIT pure and ecoTEC plus open vent only)



60/100 and 80/125 DN flue components

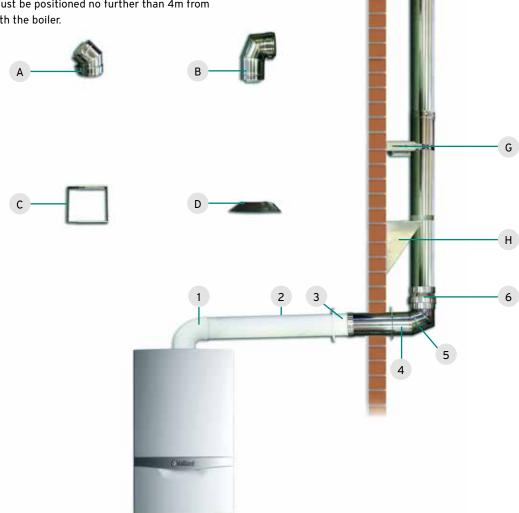
Component	Description	Part number			
		60/100 DN	80/125 DN		
A	Bends 45° (pack of 2)	303911	303211		
В	Elbow 87°	303910	303210		
	Extension 0.5 m DN60/100	303902	303202		
	Extension 1.0m DN60/100	303903	303203		
С	Extension 2.0m DN60/100	303905	303205		
	Extension 4.0m DN60/100	0020138174	-		
D	Fixing clamp (140mm thread length) (pack of 5) DN60/100	303821	303616		
E	Flue support clips (250mm thread length) (pack of 3) DN60/100	303935	-		
F	Flue terminal kit (black)	0020219537	-		
G	Horizontal flue kit 1.7m	0020219519	-		
	Horizontal flue kit 0.7m (Comperehensive range)	0020219517	303209		
Н	Horizontal flue kit 0.7m (Simple range)	303933	-		
I	Horizontal telescopic flue kit	0020219518	-		
J	Pitched roof tile flexible (black)	303980			
K	Pitched weather collar	0090)76		
L	Plume deflector kit (black) (Not for ecoTEC exclusive)	0020219533	-		
М	Plume deflector kit (white) (Not for ecoTEC exclusive)	0020219534	-		
N	Rear telescopic flue kit	0020228140	-		
Р	Roof terminal (black)	0020223472	0020030797		
Q	Sliding sleeve	303915	303215		
R	Variable termination kit (black)	0020219529	-		
S	Variable termination kit (white)	0020219530	-		
T	VTK elbow 45° (pack of 2) - (black)	0020219551	-		
U	VTK elbow 45° (pack of 2) - (white)	0020219552	-		
V	VTK elbow 87° (black)	0020219543	-		
W	VTK elbow 87° (white)	0020219544	-		
Χ	Flat roof weather collar	0090)56		
A ¹	Telescopic flue extension (500 - 800mm)	303906			
B ¹	Telescopic offset flue DN60/100	303919			
C ¹	VTK extension 1.0m black	0020219539			
D¹	VTK extension 1.0m white	0020219540			

Stainless steel 80/125mm facade flue

Maximum facade flue length

ecoTEC plus	48kW	64kW
Maximum permissible length of concentric flue gas pipe	22.0m (includes 3 x 87° elbows and support elbow)	22.0m (includes 3 x 87° elbows and support elbow)

Air intake piece must be positioned no further than 4m from the connection with the boiler.



80/125mm concentric stainless steel facade flue

0020042748

Key	80/125mm facade flue	Article number	Key	Facade basic connection se
Α	45° elbow (pack of 2)*	0020042757	1	87° elbow
В	87° elbow (pack of 1)*	0020042756	2	Transition piece
С	Fixing bracket extension	0020042752	3	Inner wall rosette
D	Rain collar	0020042760	4	Outer wall rosette
	1.0m extension	0020042754	5	Wall penetration elbow
Ε	0.5m extension	0020042753	6	Air intake piece
	0.5m adjustable extension	0020042755	7	Bird guard terminal
F	Fixing brookst	0020042751		
G	Fixing bracket	0020042751		
Н	Adjustable wall support for heights over 4m	0020042749		

^{*}Can be used to terminate horizontally



Controls are an essential part of all heating systems

We always recommend our appliances are fitted with a Vaillant control. Vaillant has a wide range of controls and each uses eBUS, technology that enables each element of a Vaillant system to communicate to ensure it's always working with ultimate efficiency.

Vaillant's controls range from simple analogue controls to app-controlled models that can be integrated with smart home systems and alert you to faults. All of our controls come with load compensation as standard. Every Vaillant heating appliance can be matched with the perfect control to ensure compliance with Boiler Plus legislation.

As well as allowing the user to choose the times their heating and/or hot water switches on or off, controls can set preferred temperature parameters. Controls can also monitor weather conditions in a variety of ways; either by using data from weather

forecasts or by using an external sensor. For Vaillant controls, this means the control can take this information and modulate the output of the boiler to deliver the most efficient flow rate to reach the desired temperature. This modulation reduces energy use and carbon outputs that reduce bills while increasing the longevity of the boiler.



The VDE institute is an independent and neutral European technical-scientific association that assesses products and services for smart home security.

All of Vaillant's products have been rigorously tested and have met VDE's strict testing criteria for approval by the Institute. You can therefore reset assured that any data used by Vaillant products is protected and secure.



Search for Vaillant on Google Play or the App Store

Traditional controls





timeSWITCH 150

Vaillant traditional mechanical controls have been designed to be easy to use and feel familiar, all whilst automatically offering advanced intelligent functionality (for our combi boilers only).

VRT 50

This easy-to-use digital thermostat has a familiar design that shows the current room temperature. It is more efficient than an analogue thermostat and allows for easy changes to the desired temperature. It uses Vaillant's eBUS technology for enhanced functionality and to ensure compatibility with the timeSWITCH 150.

Note: To comply with Boiler Plus, the timeSWITCH 150 and VRT 50 must be used together.

Key features and benefits

- Easy to use
 - Simple 24 hour timer allows for easy programming, with
- Traditional familiar mechanical timer
 Sliding tappets and a large analogue clock display for easy setting of your time programmes
- Simple override function

Manual override does not adjust the time programme when the temperature is in the off and constant on heating modes

• Quick mode selection

Heating mode selection dial to enable easy switching between Off, Constant On and Timed modes

• Time periods as short as 15 minutes

15 minute time intervals for flexible setting of time programmes

Discreet

Plugs directly into the fascia of the Vaillant boiler without the need for any cable harnesses

Key features and benefits

- Boiler modulation with our eBUS protocol
 Takes advantage of Vaillant's eBUS protocol to take
 total control of your Vaillant boiler
- Enhanced load compensation

Uses enhanced load compensation to adjust the output of your Vaillant boiler, ensuring it only uses the energy it needs to

- Service, maintenance and fault indicator
 Appliance service, fault, and maintenance indication is displayed on the screen
- Clear digital display With 0.5°C temperature intervals
- Wide range of temperatures for your comfort
 The room temperature can be adjusted between 5 30°C
- Simple installation often utilising existing cable
 Two core voltage wired connection for simplicity

Traditional digital controls





timeSWITCH 160

Vaillant digital plug-in controls have been designed to be easy to use. They allow users to choose three heating and hot water time periods over the course of a day. Whilst feeling familiar, they do also offer intelligent functionality via the eBUS language.

VRT 15

Vaillant room controls have been designed to feel familiar and be easy to use. This 230Vac thermostat offers intelligent functionality with Vaillant's eBUS technology.

Note: these traditional controls should always be used together and are suitable for open vent and system boilers only. These controls do not comply with Boiler Plus out of the box.

Key features and benefits

• Simplistic menu layout

Easy to set heating and hot water time programs

Flexible time programs

Three heating and three hot water time periods can be set for each week or 24 hour period

Quick mode selection

Quick mode selection easily overrides heating and ho water schedules without making any changes to set programs

Service, maintenance and fault indicator
 Appliance service, fault and maintenance indication is

Clear, high contrast backlit display
 Blue backlit display uses proven technology to offe outstanding contrast and low energy use

Key features and benefits

- Automatic daylight saving
 Automatically adjusts to British summer/winter time
- Holiday function

away and ready for your return

• Discreet plug-in timer

Plugs directly into the fascia of the Vaillant boiler without the peed for any cable barnesses

Easily control traditional S and Y plan systems
 Can control either an S or a Y plan system when used with our VR 66 wiring centre

Load compensating control



VRT 350 / 350F

This load compensating control enables seven days of comfort with three temperature settings throughout the day. This control will modulate your boiler to operate as cost efficiently as possible.

Vaillant programmable thermostat controls have been designed to be easy to use and feel familiar whilst automatically offering advanced functionality. The VRT 350 is available in a wireless model (VRT 350f).

The blue backlit screen and plain text display make the VRT 350 easy and clear to understand. Only two push buttons and one rotary dial are needed to select and change data.

Plus, when you go on holiday the VRT 350 and VRT 350f have a holiday set-back function, which reduces the temperature in your property and heats it up before you come back home.

Key features and benefits

- Boiler modulation with our eBUS protocol
 Takes advantage of Vaillant's eBUS protocol to take total control of your Vaillant boiler
- Enhanced load compensation
 Enhanced load compensation ensures the boiler
 modulates so it only ever uses the energy it needs
- Flexible time programs
 Three heating and hot water periods can be set for each week or 24 hour period
- Quick mode selection
 This menu allow user to quickly override heating and hot water schedules without affecting set programs
- Clear, high contrast backlit display
 Blue backlit display offers outstanding contrast and low energy consumption
- Easy to use intuitive menu layout Simple to set heating and hot water programs

- Fully compatible
 Compatible with Vaillant combi, system and open vent
 boilers
- Easily control traditional S and Y plan systems

 Can control either a S or a Y plan system when used with our VR 66/2 wiring centre
- Service, maintenance and fault indicator
 Appliance service, fault and maintenance indication is displayed on the screen
- Automatic daylight saving
 Automatically adjusts to British summer/winter time
- Holiday function
 Ensure heating is turned off for the duration of your holiday, but back-on in time for your return
- Programs stored in memory permanently
 Holds times and temperature programs permanently even in the event of power failure

Load compensating control



sensoHOME

The sensoHOME is Vaillant's new control for heating systems that have just one or two zones. It's been designed to be simple to install and use, and operates with Vaillant's proprietary eBUS protocol, ensuring all the components of the system can easily communicate with each other to provide optimum system performance. It's perfect for gas fuelled systems in domestic properties.

Installation of the sensoHOME has been designed to be as easy as possible, with guided commissioning that detects the eBUS components of the system automatically and proposes pre-defined settings.

A simplified interface means that end-users will also find this control more intuitive to use. Time programs can be created in minutes by answering a few questions, and the sensoAPP (available when a sensoNET internet gateway is fitted) makes it easy to use on the qo. Weather compensation automatically adjusts the flow rate of the boiler for ultimate modulating efficiency.

The senseHOME is available in a wireless version (RF) for heating systems that have one heating zone.

Simply search for Vaillant on Google Play or the App Store





Key features and benefits

- Boiler modulation
 eBUS connection allows the boiler to modulate to modulate the boiler the b
- peak performance and optimum efficiency for a Vaillant heating systemIntuitive Interface
- The touch interface provides a simplistic method o navigating the control to undertake simple tasks
- Time program assistant
 Effortlessly set heating programs in minutes using the time program assistant

• Energy dashboard*

Provides enhanced insight into your heating system performance and energy consumption

sensoAPP*

With the sensoNET internet gateway, the sensoAPP can be downloaded and used to manage heating and hot water requirements on the go

· Weather compensating

When an outdoor sensor is installed, it will allow the heating system to understand the thermal behaviour in and around the property and adjusts the flow temperatures to ensure optimal efficiency

Internet connected control



vSMART

vSMART is a wireless heating and hot water control that is manged via an app, allowing for control from a mobile device, anywhere, anytime.

The vSMART room thermostat can be either wall mounted or free-standing, depending on the homeowner's preference and can be fitted in as little as 25 minutes. It uses quick-fit connections from the gateway wires, which are fed straight into the boiler, using our intelligent low voltage eBUS connection which requires easily available 0.75mm, 2 core cable.

Simply search for Vaillant on Google Play or the App Store





Key features and benefits

- Boiler modulation
 - Vaillant's eBUS protocol ensures the boiler modulates for optimal efficiency and peak performance
- Internet weather compensation
 Optimises system flow temperatures and efficience based on the temperature outside your home.
- ErP class VI
 High ErP performance for up to 4% increased efficience
- Boiler Plus compatible
 Meets Boiler Plus requirements with ease due to being a smart, weather compensating and modulating control.
- Intelligent self-learning
 Immediately begins to learn the thermal behaviour of the building to better respond to your requirements
- Android and Apple iOS application
 Easy remote control of heating and hot water via a mobile app

- Multi-user sharing and multi-home control

 The ann allows for multiple users to access one
- You can also use one app to connect to multiple controls, e.g. family home and holiday home
- Electronic paper display
 - Black and white display uses proven electronic paper technology offering outstanding contrast, resulting in crystal clear information. vSMART only uses power wher the display is refreshed
- Holiday function
 - Preventing the heating from coming on whilst you are away and putting it back on ready for when you return
- Multiple personalised usage profiles
 Profiles can be added, providing a completely tailored heating and hot water system
- Wall mounted or table stand installation vSMART is delivered with a wall bracket and a table stand that enables the user to choose the perfect location

System controls



VRC 700 / 700F

The VRC 700 system control allows you to manage all gas, hybrid, or renewable heating systems. The VRC 700 effortlessly ensures your appliances are working to their peak performance and always maintaining optimum efficiency. Available in a wired version (VRC 700) or wireless version (VRC 700f) and with the addition of the VR920, the VRC 700/700f can be controlled via the smartphone app.

The VRC 700 control allows for a single interface that will communicate and control all Vaillant appliances. The VRC 700 will automatically identify and use the most efficient, and therefore most cost effective product at any time. This functionality makes it the perfect controls for hybrid systems.

Simply search for Vaillant on Google Play or the App Store





Key features and benefits

- Boiler modulation
 eBUS connection allows the boiler to fully modulate to ensure peak performance.
- Multiple heating circuits with domestic hot water control
 The wired VRC 700 control can control up to nine heating
 circuits and the wireless VRC 700f control can control up to
 three heating circuits
- Individual zone control
 Compatible with ambiSENSE thermostatic radiator valves, epabling up to 20 individually controlled rooms.
- Designed with simplicity and familiarity in mind Uses a familiar menu structure for ease of use
- Takes care of all Vaillant equipment automatically
 When used on a hybrid system, it automatically chooses the
 most efficient and cost effective appliance in the system to
 deliver the most energy efficient solution
- Flexible time programs
 Three heating and hot water programs can be set per week or 24 hour period

Holiday function

Turns heating off while you're away and back on for wher you return

- Accepts on/off signals from third party devices
 Can interface with third party underfloor heating controls to provide total system flexibility
- Clear, high contrast backlit display
 Blue backlit display uses proven technology for super clear information and low energy consumption
- Programs stored in memory permanently
 Holds times and temperature programs permanently even
 in the event of a power failure
- Works with S, S+ and W plan systems
 Can control S, S+ and W plan systems when used with our
 VR 70 and VR 71 wiring centres
- Works with Y plan system
 Can control a Y plan system when used with our VR 66/2
 wiring centre
- Fully compatible
 Compatible with Vaillant combination, system and oper vent boilers

System controls



sensoCOMFORT

The sensoCOMFORT is Vaillant's new control for multi-zone heating systems. It's been designed to be simple to install and use, and operates with Vaillant's proprietary eBUS protocol. This ensures all the components of the system can easily communicate with each other to provide optimum system performance. It's perfect for multi-zone gas-fuelled systems, and hybrid, or renewable installations.

The sensoCOMFORT has been designed to be simple to install, with guided commissioning that detects all the components of a system and proposed pre-defined settings.

A simplified interface means that end-users will also find this control more intuitive to use. Time programs can be created in minutes by answering a few questions, and the sensoAPP (available when a sensoNET internet gateway is fitted) makes it easy to use on the go.

End-users will benefit from the energy dashboard feature, which provides valuable insights into energy consumption over a two-year period. This data will include an overview on renewable gain when a flexoTHERM heat pump and/or solar thermal unit is fitted as part of the heating system.

The sensoCOMFORT is available in a wireless version (RF) that can control up to three heating zones.

Simply search for Vaillant on Google Play or the App Store





Key features and benefits

- Boiler modulation
 eBUS connection allows the boiler to modulate, ensurin
 peak performance and optimum efficiency for a Vaillant
 heating system
- Weather compensating sensoCOMFORT comes with an outdoor sensor that provides an understanding of the thermal behaviour in and around the property and adjusts the flow temperatures to ensure optimal
- Intuitive Interface
 The touchscreen interface provides a simplistic method of navigating the control to undertake simple tasks

• Energy dashboard

Provides enhanced insight into your heating system performance and energy consumption

- Multiple heating circuits with domestic hot water control
 The wired sensoCOMFORT control can control up to five heating circuits. The wireless version can control up to three zones
- Time program assistant
 Effortlessly set heating programs within minutes using the time program assistant
- With the sensoNET internet gateway, the sensoAPP can be used to manage heating and hot water requirements on the go

^{*}sensoNET (VR 921) internet gateway required

Connected thermostatic radiator valve



ambiSENSE

ambiSENSE is the name of Vaillant's intelligent thermostatic radiator valves (TRVs). They fit onto radiators to control the temperature in the most precise way possible.

Controlled via an app, ambiSENSE TRVs allow users to create personalised heating schedules to ensure each room has its own temperature and timing programs. Up to 20 zones can be created.

ambiSENSE valves save energy as well as creating perfect comfort for each individual room.

Simply search for Vaillant on Google Play or the App Store





Key features and benefits

• Refined comfort

ambiSENSE works in conjunction with the VRC 700 and sensoCOMFORT system controls to meet the personalised requirements of everyone in the home

• Control up to 20 valves

Each controller can work with up to 20 valves. Each valve head has its own signal booster, so distance from the controller is never a problem

Control your system on the go

Compatible with apps that mean you can control your heating from your mobile device to boost or delay your heating if required

• Weather compensating

Automatically compensates for the weather outside using weather data received from the control

• Easy to install

It's simple to replace standard TRVs with ambiSENSEsmart valves. Full instructions are provided

• Up to seven devices per profile

Up to six valve heads and one thermostat can be fitted per room. They will automatically sync with each other

Easily identify which room you want to control Paplace the symbol for the same with a gazage.

Replace the symbol for the zone with a snapshot of that room for increased personalisation and clarity

• Detects open windows

If a window is open, the ambiSENSE valve head will detect this and stop trying to heat the room, saving you energy

• Manually alter the temperature

Turn the dial on the valve heads to directly alter the temperature for an hour without disrupting your time program

• Child lock

Prevent unscheduled temperature changes by activating the child lock through the ann

• Clear digital display

Digital screen on the valve heads displaying the set



Why is clean system water so important?

Due to the variety of issues that can be caused in the boiler by unclean water in the system, the Government has legislated that any new or replacement heating system must be chemically cleaned, and the filled system has to be treated with a chemical inhibitor to prevent corrosion and the build-up of scale. The British Standard that outlines the requirements of the Domestic Building Services Compliance Guide or the Domestic Chemical Water Treatment Manufacturers Association are free to

There are several measures that should be implemented to test and treat system water so that it doesn't impact on the performance of the boiler.

Turbidity

The amount of Total Diluted Solids (TDS) in the water can be tested with a turbidity tube. A level of <200ppm indicates minor contamination that can be treated with chemicals. If the reading is >200ppm, a power flush is recommended.

Is the water hard or soft?

Water hardness sticks are easy to use. Where hard water is identified, a scale prevention measure is required. Vaillant recommends the use of a magnetic filter.

рН

If the system water is too acidic, the metals in the system are in danger of corroding. If the water is too alkaline, then there is a danger of electrolysis. It's therefore important to ensure the water stays between 6.5 and 8.5. It's easy to get a reading using pH sticks or an electronic reader.

It's important to carry out annual inspections as poor water quality can void a guarantee or warranty. This should be done during the annual service when checking the pressure in the expansion vessel, as the drained water can be easily tested and will indicate the level of inhibitor in the system.

More detailed information is available on our website







Galvanic corrosion

Domestic hot water cylinders



Overview

Performance and reliability are what Vaillant is all about. That's why our products have been expertly designed and engineered to work to their full potential together. Working in harmony with all the Vaillant domestic boilers, the uniSTOR cylinder range uses state of the art, best in class insulation that provides ultimate efficiency.

Vaillant cylinders are tested in accordance with all industry standards. In addition, Vaillant fully supports and complies with the additional requirements of the Hot Water Association and the rigorous auditing process that ensures the highest quality standards are maintained.

Key features and benefits

- Extended cylinder range
 Easy to select right product required for the system
- Slimline cylinders available
 Perfect for smaller spaces
- Pre-plumbed cylinders
 For faster installation and time and money savings
- Improved insulation
 Best in class ErP rating and very low heat loss
- Metal outer jacket
 High quality protection for the cylinder that makes it easier to keep clean
- Controls mounting plate
 For easy location of controls (pre-plumbed only)

- In-line front connections
 - For easy and neat installation
- Adjustable feet (excluding slimline models)
 For easy installation on uneven ground
- Hidden cable duct
 Easy and neat wiring of cylinder
- Unvented kit and expansion vessel supplied with product (supplied with product)
 - (supplied with product)
 No additional cost to meet G3 requirements
- Flexible

Designed to work perfectly with Vaillant system and open vent boilers as well as heat pumps. Suitable for retro-fitting



uniSTOR slim-line pre-plumbed cylinder

Technical data	Unit of measure	uniSTOR slimline pre-plumbed				
Model		120	150			
Article number		0010019209	0010019210			
Maximum height	mm	1427	1642			
Diameter	mm	435	435			
Unvented kit	I	12	12			
ErP rating	A+ - F	С	С			
Heat loss	kW / 24hrs	1.68	1.80			
Coil output	kW	16.4	16.1			
Coil size		0.65	0.65			
Primary flow rate	l/h	900	900			
Re-heat (70%)	mins	15.2	18.4			
Heat up 15 to 60C	mins	21.7	26.3			
Actual water capacity		121 141				
Weight empty	kg	49.5	53.6			
Weight full	kg	171 195				



uniSTOR pre-plumbed cylinder

Technical data	Unit of measure	uniSTOR pre-plumbed					
Model		180	200	250	300		
Article number		0010019211	0010019212	0010019213	0010019214		
Maximum height	mm	1165	1265	1535	1745		
Diameter	mm	595	595	595	595		
Unvented kit	1	18	18	25	25		
ErP rating	A+ - F	В	В	В	В		
Heat loss	kW / 24hrs	1.11	1.22	1.41	1.59		
Coil output	kW	17.1	16.9	16.6	16.5		
Coil size		0.80	0.80	0.80	0.80		
Primary flow rate	l/h	900	900	900	900		
Re-heat (70%)	mins	20.7	22.1	30.3	34.0		
Heat up 15 to 60C	mins	29.6	31.6	43.3	48.5		
Actual water capacity	1	175	194	245	284		
Weight empty	kg	59.0	61.2	70.9	76.0		
Weight full	kg	234	255	316	360		



uniSTOR standard cylinder

Technical data	Unit of measure			uniSTOR	standard		
Model		120	150	180	200	250	300
Article number		0020235265	0020235266	0020235267	0020235268	0020235269	0020235270
Maximum height	mm	840	1000	1165	1265	1535	1745
Diameter	mm	595	595	595	595	595	595
Un-vented kit	1	12	12	18	18	25	25
ErP rating	A+ - F	А	А	В	В	В	В
Heat loss	kW / 24hrs	0.83	1.00	1.11	1.22	1.41	1.59
Coil output	kW	15.8	17.2	17.1	16.9	16.6	16.5
Coil size		0.69	0.69	0.80	0.80	0.80	0.80
Primary flow rate	l/h	900	900	900	900	900	900
Re-heat (70%)	mins	14.3	18.6	20.7	22.1	30.3	34.0
Heat up 15 to 60C	mins	20.4	26.6	29.6	31.6	43.3	48.5
Actual water capacity	I	115	145	176	194	245	284
Weight empty	kg	33.0	36.0	40.0	42.0	52.0	56.0
Weight full	kg	148	181	216	236	297	340



Our training team provides industry brilliance with its tailored training courses, striving to keep you one step ahead of the ever-evolving heating and hot water technologies and industry regulations.

Due to the dynamic situation in recent years, we have evolved into a blended learning journey. Incorporating online courses with our hands on product training, please contact your local representative who has the latest dates of our training offerings in Ireland. For more information about the courses available, please visit our website.

Order numbers

Article description	Article code
Advance Boiler Protection Kit (22mm)	0010035819
Boiler protection kit (22mm)	0020278309
Boiler protection kit (28mm)	0020278310
Combi boilers	
ecoTEC exclusive 835	0010017064
ecoTEC exclusive 843	0010017065
ecoTEC plus 825	0010021823
ecoTEC plus 832	0010021824
ecoTEC plus 832 LPG	0010021825
ecoTEC plus 835	0010021822
ecoTEC plus 838	0010021826
ecoTEC plus 938	0010021827
ecoTEC pro 24	0010021836
ecoTEC pro 28	0010021837
ecoTEC pro 28 LPG	0010021838
ecoTEC pro 30	0010016538
ecoFIT pure 825	0010020389
ecoFIT pure 830	0010020390
ecoFIT pure 835	0010020391
System boilers	
ecoTEC exclusive 627	0010017063
ecoTEC plus 612	0010021828
ecoTEC plus 615	0010021829
ecoTEC plus 618	0010021830
ecoTEC plus 618 LPG	0010021831
ecoTEC plus 624	0010021832
ecoTEC plus 630	0010021833
ecoTEC plus 630 LPG	0010021834
ecoTEC plus 637	0010021835
ecoTEC 48	0010021520
ecoTEC 64	0010021521
ecoFIT pure 612	0010020395
ecoFIT pure 615	0010020396
ecoFIT pure 618	0010020397
ecoFIT pure 625	0010020398
ecoFIT pure 630	0010020399
Open vent boilers	
ecoTEC plus 412	0010021220
ecoTEC plus 415	0010021221
ecoTEC plus 418	0010021222
ecoTEC plus 424	0010021223
ecoTEC plus 424 LPG	0020231355
ecoTEC plus 430	0010021224
ecoTEC plus 435	0010015674
ecoFIT pure 412	0010020400
ecoFIT pure 415	0010020401
ecoFIT pure 418	0010020402
ecoFIT pure 425	0010020403
ecoFIT pure 430	0010020404
ecoFIT pure 435	0010020405
Controls	
vSMART combi Pk	0020223154
vSMART System/OVent Pk	0020223158
VRT 350	0020124475
VRT 350F	0020124482
VRT 15	306777
VRT 50	0020018265
timeSWITCH 150	0020116882
timeSWITCH 160	0020124498
Wireless VRC 700F	0020259829
Wired VRC 700	0020236291
	0020252923
VR 920	
VR 920 ambiSENSE starter Pk ambiSENSE VR50 GB	0020242485 0020242487

Wired VRC 700 1 Radiator zone & DHW	0020236292
Wired VRC 700 2 Radiator zone & DHW	0020236293
Wired VRC 700 3 Radiator zone & DHW	0020236294
Wireless VRC 700 1 Radiator zone & DHW	0020259830
Wireless VRC 700 2 Radiator zone & DHW	0020259831
Wireless VRC 700 3 Radiator zone & DHW	0020259832
sensoCOMFORT 1 Radiator zone & DHW	0010036821
sensoCOMFORT 2 Radiator zone & DHW	0010036822
sensoCOMFORT 3 Radiator zone & DHW	0010036823
sensoCOMFORT 4 Radiator zone & DHW	0010036824
sensoCOMFORT 5 Radiator zone & DHW	0010036825
sensoCOMFORT RF 1 Radiator zone & DHW	0010036826
sensoCOMFORT RF 2 Radiator zone & DHW	0010036827
sensoCOMFORT RF 3 Radiator zone & DHW	0010036828
sensoHOME	0020260951
sensoHOME RF	0020260961
Cylinders	
Slim-line pre-plumbed	
uniSTOR 120	0010019209
uniSTOR 150	0010019210
Pre-plumbed	
uniSTOR 180	0010019211
uniSTOR 200	0010019212
uniSTOR 250	0010019213
uniSTOR 300	0010019214
Standard	
uniSTOR 120	0020235265
uniSTOR 150	0020235266
uniSTOR 180	0020235267
uniSTOR 200	0020235268
uniSTOR 250	0020235269
uniSTOR 300	0020235270
Flues and accessories	
Bends 45° (2 off) DN60/100	303911
Elbow 87° DN60/100	303910
Extension 1.0m DN60/100	303903
Extension 2.0m DN60/100	303905
Extension 4.0m DN60/100	0020138174
Extension 0.5m DN 60/100	303902
Extension 0.5m DN 80/125	303202
Fixing clamp (5 off)	303821
Flue support clips (5 off)	303935
Flue terminal kit (black)	0020219537
Horizontal flue kit 1.7 m	0020219519
Horizontal flue kit DN60/100	0020219517
Horizontal telescopic flue kit DN60/100	0020219518
Pitched roof tile flexible	303980
Pitched weather collar	009076
Plume deflector kit (black)	0020219533
Plume deflector kit (white)	0020219534
Pipe cover plate (large)	0020237908
Pipe cover plate (large) Pipe cover plate (small)	0020237908
Pipe cover plate (small)	0020237909
Pipe cover plate (small) Rear telescopic flue kit Roof terminal (black) Ridge tile terminal	0020237909 0020228140
Pipe cover plate (small) Rear telescopic flue kit Roof terminal (black) Ridge tile terminal Sliding sleeve DN60/100	0020237909 0020228140 0020223472
Pipe cover plate (small) Rear telescopic flue kit Roof terminal (black) Ridge tile terminal	0020237909 0020228140 0020223472 303982
Pipe cover plate (small) Rear telescopic flue kit Roof terminal (black) Ridge tile terminal Sliding sleeve DN60/100 Telescopic offset flue DN60/100 Variable termination kit (black)	0020237909 0020228140 0020223472 303982 303915
Pipe cover plate (small) Rear telescopic flue kit Roof terminal (black) Ridge tile terminal Sliding sleeve DN6O/100 Telescopic offset flue DN6O/100 Variable termination kit (black) Variable termination kit (white)	0020237909 0020228140 0020223472 303982 303915 303919
Pipe cover plate (small) Rear telescopic flue kit Roof terminal (black) Ridge tile terminal Sliding sleeve DN60/100 Telescopic offset flue DN60/100 Variable termination kit (black) Variable termination kit (white) VTK elbow 45 deg (2 off) (black)	0020237909 0020228140 0020223472 303982 303915 303919 0020219529
Pipe cover plate (small) Rear telescopic flue kit Roof terminal (black) Ridge tile terminal Sliding sleeve DN6O/100 Telescopic offset flue DN6O/100 Variable termination kit (black) Variable termination kit (white)	0020237909 0020228140 0020223472 303982 303915 303919 0020219529 0020219530
Pipe cover plate (small) Rear telescopic flue kit Roof terminal (black) Ridge tile terminal Sliding sleeve DN60/100 Telescopic offset flue DN60/100 Variable termination kit (black) Variable termination kit (white) VTK elbow 45 deg (2 off) (black)	0020237909 0020228140 0020223472 303982 303915 303919 0020219529 0020219530 0020219551
Pipe cover plate (small) Rear telescopic flue kit Roof terminal (black) Ridge tile terminal Sliding sleeve DN60/100 Telescopic offset flue DN60/100 Variable termination kit (black) Variable termination kit (white) VTK elbow 45 deg (2 off) (black) VTK elbow 45 deg (2 off) (white)	0020237909 0020228140 0020223472 303982 303915 303919 0020219529 0020219530 0020219551 0020219552
Pipe cover plate (small) Rear telescopic flue kit Roof terminal (black) Ridge tile terminal Sliding sleeve DN6O/100 Telescopic offset flue DN6O/100 Variable termination kit (black) Variable termination kit (white) VTK elbow 45 deg (2 off) (black) VTK elbow 45 deg (2 off) (white) VTK elbow 87 deg (black)	0020237909 0020228140 0020223472 303982 303915 303919 0020219529 0020219530 0020219551 0020219552 0020219543
Pipe cover plate (small) Rear telescopic flue kit Roof terminal (black) Ridge tile terminal Sliding sleeve DN6O/100 Telescopic offset flue DN6O/100 Variable termination kit (black) Variable termination kit (white) VTK elbow 45 deg (2 off) (black) VTK elbow 45 deg (2 off) (white) VTK elbow 87 deg (black) VTK elbow 87 deg (white)	0020237909 0020228140 0020223472 303982 303915 303919 0020219529 0020219530 0020219551 0020219552 0020219543 0020219544
Pipe cover plate (small) Rear telescopic flue kit Roof terminal (black) Ridge tile terminal Sliding sleeve DN6O/100 Telescopic offset flue DN6O/100 Variable termination kit (black) Variable termination kit (white) VTK elbow 45 deg (2 off) (black) VTK elbow 45 deg (2 off) (white) VTK elbow 87 deg (black) VTK elbow 87 deg (white) Spacing frame (ecoFIT pure c&s only)	0020237909 0020228140 0020223472 303982 303915 303919 0020219529 0020219530 0020219551 0020219552 0020219543 0020219544 0020229924

Notes	

Contacts

Head office

+44 1773 824639 info@vaillant.co.uk

literature

+44 1773 596105 literature@vaillant.co.uk

Service department

+353-1-630 5757 service@cfquadrant.ie

C&F Quadrant Vaillant technical support

technical support @cfquadrant.ie

Training

training@vaillant.co.uk









Renewables

Vaillant Group UK Ltd.

Nottingham Road, Belper, Derbyshire DE56 1JT Telephone 0345 602 2922 www.vaillant.co.uk/for-installers info@vaillant.co.uk







VaillantUK

VALBROIREDOM1021