

myVAILLANT
app user guide
app version 2.3.1



Dashboard Features

All in one place

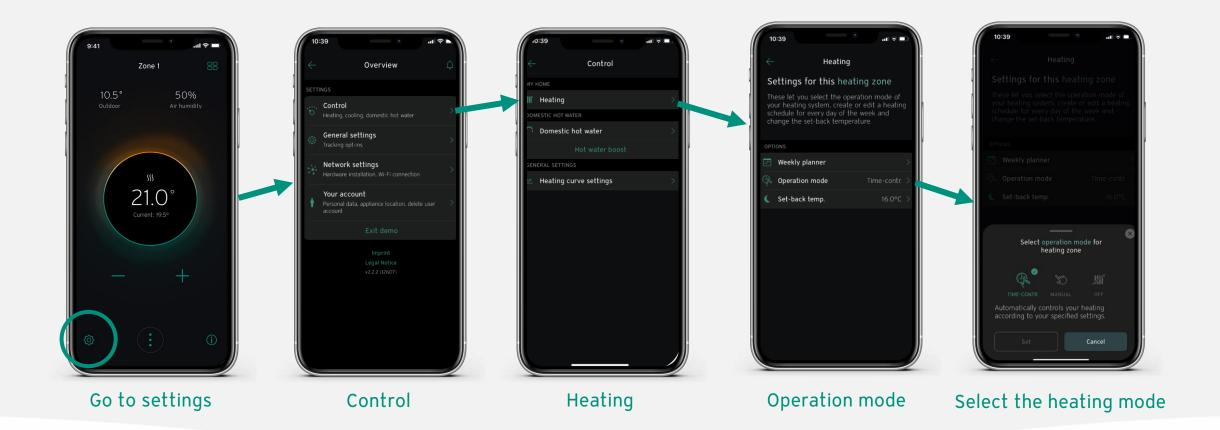
The dashboard lets you...

- See your heating's status at a glance
- Check the indoor and outdoor climate
- Access all main functions from one central place





Manual mode - heating





Manual Overdrive

Maximum flexibility

When your plans change, you can

- Temporarily override your automated settings
- Quickly adjust the temperature manually



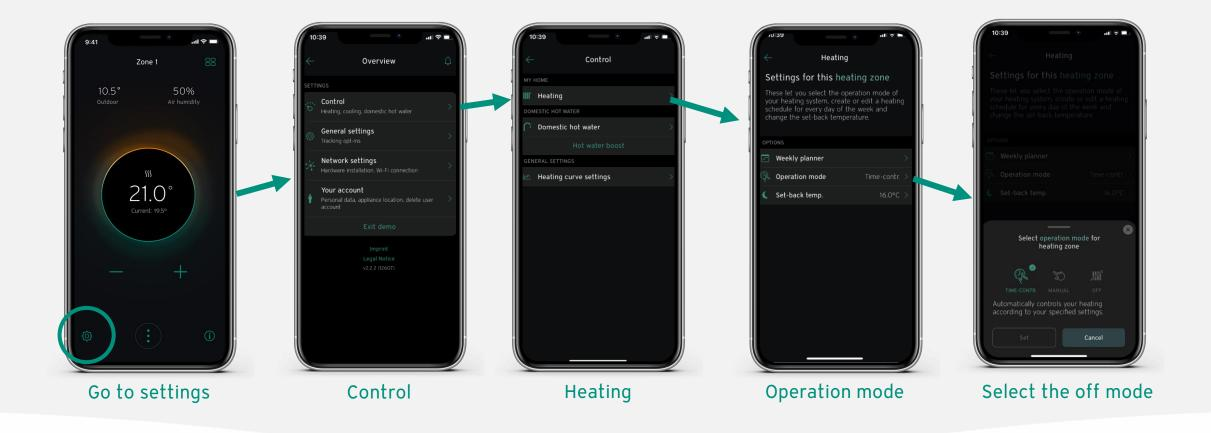
Use the plus and minus to adjust your desired temperature





Hot water mode only

Turn off heating zone to allow hot water only





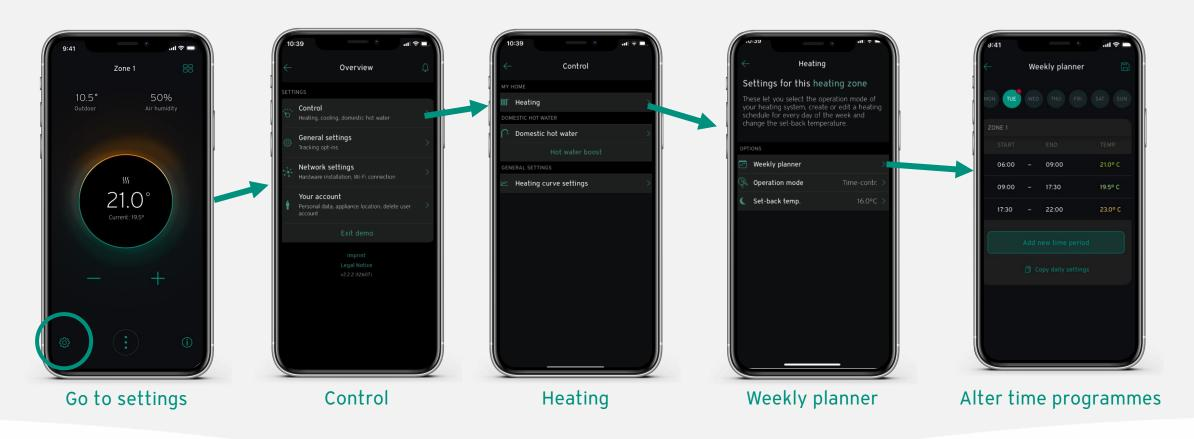
Away function (and hot water boost)





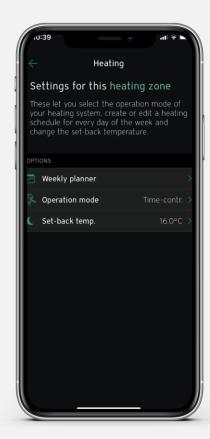
Time Programmes

- Adjust your heating to automatically adapt to your life and habits
- Always enjoy the perfect room climate
- Use energy only when you need it





Time Programmes



Smart, automated heating

Pick a weekday and add a new time period





Smart, automated heating

Set the time period and your desired temperature





Time Programmes Copy and paste

Smart automated heating

To apply these settings to other days of the week, tap on Copy Daily settings...



Smart automated heating

...and select the days you would like to copy your settings to

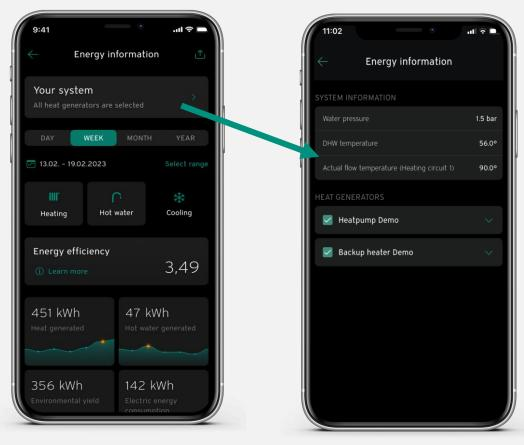




Energy Information



Go to Energy Information



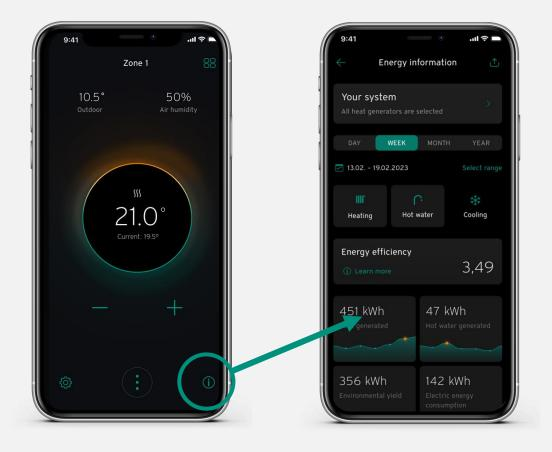
Select 'Learn more'

You can see additional information here



Energy Consumption Graphs

Your heating's energy consumption is displayed as separate graphs...





If you require further assistance please contact us via email at app.support@vaillant-group.com

